## 1<sup>st</sup> HALF YEARLY MONITORING REPORT OF

# CENTRE FOR DEVELOPMENT COMMUNICATION AND STUDIES (CDECS) ON MDM FOR THE STATE OF MAHARASHTRA FOR THE PERIOD OF

1<sup>st</sup> April, 2013 to 30<sup>th</sup> September, 2013



#### **DISTRICTS COVERED**

1. THANE 2.MUMBAI 3.NASHIK 4.DHULE



### **FOREWORD**

Mid-day Meal is a popular National Flagship educational programme of our

country, with the provision of cooked lunch free of cost to school-children on all school days. During the last 8-10 years, various kinds of activities have been conducted under this programme through out the country and every year the progress and problems relating to implementation of this programme have been analyzed and reviewed at National level allocated with some grants and manpower to conduct the programme related activities with more vigour and enthusiasm. But, what have been achieved out of those elaborate, exhaustive programme activities? It is required to examine the progress of this programme. The Government of India, (its Ministry of Human Resource Development) has, therefore, intended to gather data on progress of the programme through a detailed monitoring of some sample districts during the period from 1.04.2013 to 30.09.2013 (six months). The monitoring Team of our organization has been set up under the leadership of Dr. Upendra K. Singh who has prepared this report after collating the relevant data obtained through their monitoring visits to sample schools of 04 Districts of Maharashtra (Thane, Mumbai, Nashik, & Dhule). The process of participatory monitoring has been set up in the whole process.

I would appreciate the genuine efforts of Dr. Singh and his team who could prepare the report within the time assigned by the Government of India. I hope the findings of the report would be helpful to the Government of India and the MDM department, Government of Maharashtra and District Project Office team to understand the grassroots level achievements and present system of operation of the programme and accordingly, take measures to improve the overall functioning of the programme to achieve the major goals. Our team also tried to have supportive role in the process, especially of the district officials so that they could feel motivated and empowered towards the MDM in the district with the positive and critical inputs from the MI.

Chairman, CDECS, Rajasthan 133 (First Floor), Devi Nagar, Nannu Marg, Sodala, Jaipur -302019 (Rajasthan) 0141-2294988; Email: cdecsjpr@sify.com,

31 December 2013

### **ACKNOWLEDGEMENT**

The First Half Yearly Monitoring report has been prepared for the State of Maharashtra revealing the progress of the Mid-Day Meal (MDM) in Maharashtra from 1.04.2013 to 30.09.2013. The facts giving details of implementation of the MDM have been examined and analyzed, especially pertaining to the progress made by the Districts of Thane, Mumbai, Nashik, & Dhule. The empirical data have been obtained from the sample respondents like teachers, community leaders, parents, students, etc.

This report is an outcome of the kind cooperation of the following persons to whom we acknowledge our gratefulness.

1. Mr. Mahaveer Mane, Director, Department of Elementary Education & State Nodal Officer for Mid- Day Meal, Govt. of Maharashtra.

We also express our thanks to Mr. Mahesh Palkar, Deputy Director MDM, Directorate of Elementary Education, Pune & all our sample respondents, who have extended their cooperation to us without any hesitation during monitoring work.

Our Special thanks to Mr. Rajarshi Bhattacharya, IAS, Secretary, Department of Education & Literacy, Ministry of HRD, GoI. We are thankful to Mr. Amarjeet Singh, IAS, Additional Secretary, Department of Education & Literacy, Ministry of HRD for his deep concern for the task of MI and also his support in order to complete the monitoring in the districts of the State of Maharashtra. We owe our thanks to Ms. Rita Chatterjee, Joint Secretary, Department of Education & Literacy, Ministry of HRD, GoI for her concern and support.

We express our deep sense of gratitude to Mr. Gaya Prasad, Director, MDM, for time to time guidance in undertaking the monitoring activities in Maharashtra State. We owe our gratitude to officials of MDM Department who were kind enough to share various provisions and processes about the MDM time to time.

We express our thanks to Ms. Mredula Sarkar, Consultant, MDM, Technical Support Group (TSG), EDCIL, New Delhi who have continuously supported us at every stage of this study.

Our thanks are also due to the whole team of CDECS for their patience and hard work which really helped in bringing out this report.

We hope that the findings of this report will be useful to various people concerned with funding, planning, implementation and research on MDM in the State of Maharashtra.

Dr. Upendra K. Singh Nodal Officer, CENTRE FOR DEVELOPMENT COMMUNICATION AND STUDIES (CDECS)

31 December, 2013 Jaipur,

## **Contents**

S. No.	Particulars	Page Number
1.	Foreword	2
2.	Acknowledgement	3
3.	General Information	5-8
4.	Consolidated Report for the districts of Thane, Nashik, Mumbai & Dhule for the period -1 <sup>st</sup> April, 2013 to 30 <sup>th</sup> September, 2013	9-19
5.	Half Yearly Monitoring Report on MDM for District-1-Thane	20-43
6.	Half Yearly Monitoring Report on MDM for District-2-Nashik	44-63
7.	Half Yearly Monitoring Report on MDM for District-3-Mumbai	64-86
8.	Half Yearly Monitoring Report on MDM for District-4-Dhule	87-107
	Annexure	108
	List of Abbreviations	109
	List of Schools Covered in each district	
	Enclosures as per (r) of reporting format	

## 1<sup>st</sup> HALF YEARLY MONITORING REPORT OF CENTRE FOR **DEVELOPMENT COMMUNICATION AND STUDIES (CDECS) ON MID DAY** MEAL (MDM) FOR THE STATE OF MAHARASHTRA FOR THE PERIOD OF 1<sup>st</sup> April, 2013 to 30<sup>th</sup> September, 2013

1. Genera	1. General Information				
S. No.	Information		De	etails	
1.	Period of the report	1 <sup>st</sup> API 2013	RIL, 2013 TO	30 <sup>th</sup> SEPTE	MBER,
2.	Number of Districts allotted	04			
3.	Districts' name	Than	e, Nashik, I	Mumbai &	Dhule
	Month of visit to the Districts/School	ols			
		District-1(Thane )- 4 <sup>th</sup> September, 2013 to 3 <sup>rd</sup> October, 2013		2013 to 3 <sup>rd</sup>	
	March of this has Birthe (O. bard		-2(Nashik)- 4 <sup>th</sup> nber, 2013	September, 2	2013 to 30 <sup>th</sup>
4.	Month of visit to the Districts / Schools	District-3(Mumbai )- 4 <sup>th</sup> September, 2013 to 3 <sup>rd</sup> October, 2013			
		District-4( Dhule )- 4 <sup>th</sup> September, 2013 to 30 <sup>th</sup> September, 2013			
		S.No.	District	Type of	School
				PS	UPS
		1	Thane	3187	2980
		2	Nashik	2935	1812
_	Total number of elementary schools	3	Mumbai	0	1137
5.	(primary and upper primary to be counted separately) in the Districts	4	Dhule	1159	602
	covered by MI	Total		7281	6531
	(Information is to be given district- wise				
	i.e. District 1, District 2, District 3 etc.)				

		S.No.	District		e of Sch	
				PS	UPS	STs
		1	Thane	14	26	0
6.	Number of elementary schools	2	Nashik	16	20	04
	monitored (primary and upper primary to be counted separately)	3	Mumbai	15	20	05
	Information is to be given district-wise	4	Dhule	25	10	05
	i.e. District 1, District 2, District 3 etc)	Total		70	76	14
7.	Types of schools visited					
		District	-1(Thane)- 0			
		District	-2(Nashik)- 04			
a)	Special training centres -(STCs)	District	-3(Mumbai)- 05	5		
	-	District	-4(Dhule)- 05			
			, ,			
		District-1(Thane)- 11				
		District-2(Nashik)- 10				
c)	Schools in Urban Areas	District-3(Mumbai)- 18				
			-4(Dhule)- 07			
		District	-1(Thane)- 03			
		District-2(Nashik)- 05				
d)	Schools sanctioned with Civil Works	District	-3(Mumbai)- 03	3		
		District-4(Dhule)- 04				
1						
		District	-1(Thane)- 0			
		District-2(Nashik)- 0				
e) Schools from NPEGEL Blocks Distric		District-3(Mumbai)- 0				
		District	-4(Dhule)- 0			
İ						
		District	-1(Thane)- 13			
f)	Schools having CWSN	District	-2(Nashik)- 05			
		District	-3(Mumbai)- 06	3		
		1				

		District-4(Dhule)- 08
		District-1(Thane)- 09
		District-2(Nashik)- 05
g)	Schools covered under CAL programme	District-3(Mumbai)- 10
		District-4(Dhule)- 17
		District-1(Thane)- 04
		District-2(Nashik)- 03
h)	KGBVs	District-3(Mumbai)- 0
		District-4(Dhule)- 0
	Number of schools visited by Nodal Officer of the Monitoring Institute	schools
8.	(All 08 districts – Thane, Ahmadnagar, Mumbai, Sub-Mumbai, Nashik, Jalgaon, Dhule & Nandurbar)	
9.	Whether the draft report has been shared with the SPO : YES / NO	Yes
10.	After submission of the draft report to the SPO whether the MI has received any comments from the SPO: YES / NO	Yes
11.	Before sending the reports to the GOI whether the MI has shared the report with SPO: YES / NO	Yes
12.	Details regarding discussion held with State officials	Prior to taking up the field level study we had discussions with State Officials namely State Project Director, SSA, Maharashtra, Joint Director, Joint Director (F&A), Dy. Director (Project), Asst. Director (Research & Evaluation), Sr. Consultants & MIS and other officials of State office.  The MDM representatives of were also participated in the State level preliminary meeting. The State team helped us by intimating the district about the monitoring and visit date. They also instructed the district for necessary support as per the GOI letter and requirement.

13.	Selection Criteria for Schools	The selection of sample schools was done as per the TOR of Ministry of HRD. In total, 40 Schools of various categories have been selected.  The purposive sampling technique and stratified random sampling technique have been used. Thus, through random sampling technique the sample schools have been selected. The district and Block officials were also involved.
14.	Items to be attached with the report:	
	A. List of Schools with DISE code visited by MI.	Yes
	B. Copy of Office order, notification etc. discussed in the report.	Yes
	C. District Summary of the school reports	Yes
	D. Any other relevant documents.	Yes

# Consolidated Report of Mid Day Meal for the districts Thane, Nashik, Mumbai, & Dhule of State of Maharashtra for the period 1<sup>st</sup> APRIL, 2013 TO 30<sup>th</sup> SEPTEMBER, 2013

#### District 1:( Thane)

- (a) Regularity in serving MDM: Out of 36 sample schools visited by MI for MDM, in all the 36 sample schools (100%) MDM was served daily. Also, in all the 36 sample schools MDM was prepared on the day of school visit by MI.
- **(b)** Regularity in delivering food grains to Schools: Out of 29 sample schools where MDM is either cooked or supplied by SHG, 25 sample schools (86%) received food grains regularly, whereas 04 schools (14%) did not receive food grains regularly. Out of 04 schools where food grains were not supplied regularly, 01 school (25%) did not receive food grains for less than 15 days. 02 schools (50%) did not receive food grains for 16-30 days. 01 school (25%) did not receive food grains for more than 30 days.
- (c) Regularity in delivering cooking cost to Schools: 06 schools (21%) received cooking cost in advance, whereas 23 schools (79%) did not receive cooking cost in advance. The duration of delay in all the 23 sample schools was more than 30 days.
- (d) Social Equity: In all the 36 schools (100%) where MDM was served to children, no discrimination (gender, caste and community) in cooking or serving or seating arrangements has been observed by MI
- (e) Variety of Menu: Out of 36 sample schools where MDM was monitored by MI, in 33 sample schools (92%) MDM menu was displayed, whereas in 03 schools (8%) MDM menu was not displayed. Out of the 33 schools, where weekly menu was displayed, all the 33 sample schools (100%) adhered to the menu displayed. Menu includes locally available ingredients in the 33 sample schools (92%), whereas in 03 sample schools (8%) the same was not followed. Daily menu includes rice, dal and vegetables. Wheat preparation is not included in MDM.
- (f) Quality and Quantity of MDM: Out of 36 sample schools where MDM was served to children, in 35 schools (97%) children were satisfied with the quality of meal, whereas in 01 school (3%) children were not satisfied with the quality of meal. Similarly, out of 36 sample schools where MDM was served to children, in all the 36 sample schools (100%) children were satisfied with the quantity of meal.
- **(g) Status of Cook**: Out of 36 sample schools where MDM was monitored by MI, in 29 sample schools (81%) MDM was either supplied by SHG/ Bachat ghat or cooked by cook of SHG/Bachat ghat at school. In 07 schools (19%) MDM was supplied by NGO viz.

Iskon Food Relief Foundation and Naik Foundation. In all the 29 sample schools (100%) where MDM was prepared at school level, number of cooks and helpers was adequate to meet the requirement of the school. Out of 29 schools where MDM was prepared at school level, in 24 schools (83%) remuneration was not paid to cooks/helpers regularly, whereas in 05 schools (17%) remuneration was paid to cooks/helpers regularly. Out of 17 schools where MDM was prepared at school level by the cook of SHG/ Bachat Ghat, in 04 schools (23%) cooks were Schedule caste (SC), in 11 schools (65%) cooks were Scheduled tribes and in 02 schools (12%) cooks were OBC category.

- (h)Display of Information under RTE Act 2009: Date of receipt of food grains and its quantity was not displayed in any of the 36 sample schools (100%). Balance quantity of food grains utilized during the month was not displayed in any of the 36 sample schools (100%). Number of students availed MDM was displayed in 01 school (3%), whereas in 35 schools (97%) the same was not displayed. Display of MDM logo at prominent place was reported in 22 schools (61%), whereas in 14 schools (39%) MDM logo was not displayed.
- (i)Convergence with Other Schemes: In all the 36 sample schools (100%) MDM had convergence with SSA. School Health Card for each School child was maintained in 28 schools (78%), whereas in 08 schools (22%) the same was not reported. In all the 28 schools (100%) where School Health Card for child was maintained, the frequency of health check-up was yearly. In 31 schools (86%) children were given micronutrients (Iron, folic acid, vitamin - A dosage) and de-worming medicine in the schools through Medical and Health Department, whereas in 05 schools (14%) children were not given micronutrients (Iron, folic acid, vitamin - A dosage) and de-worming medicine in the schools through Medical and Health Department. Availability of the first aid medical kit was reported in 33 schools (92%), whereas in 03 schools (8%) the first aid medical kit was not reported. Potable water for drinking purpose was available in 28 schools (78%) in convergence with Drinking Water and Sanitation programme, whereas in 08 schools (22%) potable water for drinking purpose was available under other schemes.
- (j) Infrastructure for MDM: In 12 schools (33%) pucca kitchen shed-cum-store had been constructed, whereas in 24 schools (67%) pucca kitchen shed-cum-store had not been constructed. Out of 12 schools where pucca kitchen-shed cum store had been constructed it was being used in 11 schools (92%). Regarding storage of food grains, in 21 schools (72%) food grains / other ingredients are being stored in the classroom, in 04 schools (14%) food grains / other ingredients are being stored in the storeroom and in 04 schools (14%) food grains / other ingredients are being stored in others

place. In 07 schools (41%) firewood is used for MDM preparation, whereas in 10 schools (59%) LPG gas is used for MDM preparation. Utensils used for cooking and serving food are adequate in all the 17 sample schools (100%), where MDM is prepared at school by the cook of Bachat Ghat. In 28 schools (78%) eating plates for children taking MDM are available in the school, whereas in 08 schools (22%) eating plates for children taking MDM was not available. Availability of toilets were reported in 35 sample schools (97%), whereas in 01 sample school the toilet was (3%) not available.

- (k) Community Participation: The extent of participation by Parents/SMCs/Panchayat/ in daily supervision, monitoring was satisfactory. In all the 36 sample schools (100%), Gram Panchayat /SMC participated in supervision and monitoring of MDM. The extent of monitoring MDM was daily in 01 school (3%), in 07 schools (19.4%) monitoring MDM was weekly, in 06 schools (17%) monitoring MDM was fortnightly, in 15 schools (42%) monitoring MDM was monthly and, in 07 schools (19.4%) monitoring MDM was more than two month.
- (I) Inspection and Supervision: Inspection register was available in 33 schools (92%), whereas in 03 schools (8%) inspection register was not available. Out of 36 sample schools where MDM was served to children, 16 schools (44%) had been inspected by state level MDM officials, 23 schools (67%) had been inspected by district level MDM officials; whereas 33 schools (92%) had been inspected by block level officials.
- (m) Impact: In 28 schools (78%) teachers /headmasters reported (as per their perception) that MDM improved the enrollment, whereas in 29 schools (81%) teachers reported that MDM improved attendance of children in schools and in 34 schools (94%) teachers reported that MDM improved general well being (nutritional status) of children.

#### District 2 :( Nashik)

- (a) Regularity in serving MDM: Out of 33 sample schools visited by MI for MDM, in all the 33 sample schools (100%) MDM was served daily. Also, in all the 33 sample schools MDM was prepared on the day of school visit by MI.
- (b) Regularity in delivering food grains to Schools: All the 33 sample schools (100%) where MDM was monitored by MI, received food grains regularly. Regarding availability of buffer stock of one month, out of 33 schools where food grains were available regularly, all the 33 sample schools (100%) reported that buffer stock of one month was available. In 31 sample schools (94%) food grain of "A" quality was decided by FAQ, whereas in 02 schools (6%) food grain was not of "A" quality. In all the 33 schools (100%) food grains were released to school after adjusting the unspent balance of the

previous month.

- (c) Regularity in delivering cooking cost to Schools: All the 33 sample schools (100%) where MDM was monitored by MI did not receive cooking cost in advance. The duration of delay in all the 33 sample schools was more than 30 days. The Schools and SHG/Bachat Ghat arranged food materials and firewood on hired basis to manage MDM cooking. Sometimes, headmaster/ teacher contribute for cooking cost or as per availability of funds in SMC account they used the money for some time for MDM, too.
- **(d) Social Equity**: In all the 33 schools (100%) where MDM was served to children, no discrimination (gender, caste and community) in cooking or serving or seating arrangements was observed by MI.
- **(e) Variety of Menu:** Out of 33 sample schools where MDM was monitored by MI, in all the 33 sample schools (100%) MDM menu was displayed. Out of the 33 schools, where weekly menu was displayed, all the 33 sample schools (100%) adhered to the menu displayed. Menu includes locally available ingredients in all the 33 sample schools (100%). Majority of children were happy with MDM. But they are in opinion of including wheat based food items.
- **(f) Quality and Quantity of MDM:** Out of 33 sample schools where MDM was served to children, in all the 33 schools (100%) children were satisfied with the quality of meal. Similarly, out of 33 sample schools where MDM was served to children, in all the 33 sample schools (100%) children were satisfied with the quantity of meal.
- (g) Status of Cook: Out of 33 sample schools where MDM was monitored by MI, in 11 schools (33%) MDM was supplied by SHG/Bachat Ghat and in 22 schools (67%) MDM was either prepared at school level by SMC or by cook of Bachat Ghat. In all the 22 sample schools (100%) where MDM was prepared at school level, number of cooks and helpers was adequate to meet the requirement of the school. Out of 22 schools where MDM was prepared at school level, in 17 schools (77%) remuneration was not paid to cooks/helpers regularly, whereas in 05 schools (23%) remuneration paid to cooks/helpers regularly. Out of 22 schools where MDM was prepared at school level, in 02 schools (9%) cooks were Schedule caste (SC), in 09 schools (41%) cooks were Scheduled tribes, in 05 schools(23%) cooks were OBC and in 06 schools (27%) cooks were from general category.
- (h)Display of Information under RTE Act 2009: Date of receipt of food grains and its quantity was not displayed in any of the 33 sample schools (100%). Balance quantity of food grains utilized during the month was not displayed in any of the 33 sample schools (100%). MDM daily menu was displayed in all 33 sample schools (100%). Display of MDM logo at prominent place was reported in 16 schools (48.5%), whereas in 17 schools (51.5%) MDM logo was not

displayed.

- (i)Convergence with Other Schemes: In all the 33 sample schools (100%) MDM had convergence with SSA as some grants of School facilities have been used for the MDM and also SSA helps in providing water and sanitation facilities in the schools. School Health Card for each School child was maintained in 30 schools (91%), whereas in 03 schools (9%) the same was not reported. In 29 schools (88%) children were given micronutrients (Iron, folic acid, vitamin – A dosage) and de-worming medicine in the schools through Medical and Health Department, whereas in 04 schools (12%) children were not given micronutrients (Iron, folic acid, vitamin - A dosage) and de-worming medicine in the schools through Medical and Health Department. Availability of the first aid medical kit was reported in 30 schools (91%), whereas in 03 schools (9%) the first aid medical kit was not reported. Potable water for drinking purpose was available in 20 schools (61%) in convergence with Drinking Water and Sanitation programme, whereas in 13 schools (39%) potable water for drinking purpose was available under other scheme.
- (i) Infrastructure for MDM: Pucca kitchen-shed cum store had been constructed in 18 sample schools (54. 5%). Out of 18 schools where pucca kitchen-shed cum store had been constructed it was being used in 17 schools (94%). In 01 school (6%) pucca kitchenshed cum store was constructed, but it was not in use. Regarding storage of food grains, in 13 schools(39%) food grains / other ingredients were being stored in the classroom, in 18 schools (55%) food grains / other ingredients were being stored in the storeroom and in 02 schools (6%) food grains / other ingredients were being stored in others place. In 11 schools (50%) firewood is used for MDM preparation, whereas in 11 schools (50%) LPG gas is used for MDM preparation. Utensils used for cooking and serving food were adequate in all the 22 sample schools (100%), where MDM was prepared at school. In 22 schools (67%) eating plates for children taking MDM were available in the school, whereas in 11 schools (33%) eating plates for children taking MDM were not available. In 26 schools (79%) separate toilets for the boys and girls were available, whereas in 07 schools (21%) separate toilets for the boys and girls were not available. In 25 schools (76%) source of drinking water was tap, in 02 schools (6%) source of drinking water was well. in 03 schools (9%) source of drinking water was tube well and in 03 schools (9%) source of drinking water was hand pump.
- **(k) Community Participation:** The extent of participation by Parents/SMCs/Panchayat/ in daily supervision, monitoring was satisfactory. In all the 33 sample schools (100%), Gram Panchayat /SMC participated in supervision and monitoring of MDM. The extent of monitoring MDM was daily in 12 schools (36.4%), in 06 schools (18.2%) monitoring MDM was weekly, in 05 schools (15.2%) monitoring MDM was fortnightly and in 10 schools (30.4%)

monitoring MDM was monthly.

- (I) Inspection and Supervision: Inspection register was available in 30 schools (91%), whereas in 03 schools (9%) inspection register was not available. Out of 33 sample schools where MDM was served to children, 08 schools (24%) had been inspected by state level MDM officials, 26 schools (79%) had been inspected by district level MDM officials; whereas all the 33 schools (100%) had been inspected by block level officials.
- (m) Impact: In 24 schools (78%) teachers /headmasters reported (as per their perception) that MDM improved the enrollment, whereas in 29 schools (88%) teachers reported that MDM improved attendance of children in schools and in 32 schools (97%) teachers reported that MDM improved general well being (nutritional status) of children.

#### District 3:( Mumbai)

- (a) Regularity in serving MDM: Out of 35 sample schools visited by MI for MDM, in all the 35 sample schools (100%) MDM was served daily. But the served MDM to the children in all the sample schools was not hot as it was supplied by NGO/SHG. The MDM supplied by NGO/SHG in all the 35 sample schools was prepared in early morning and used by the children in the afternoon. When children ate MDM it became cold and tasteless.
- **(b) Regularity in delivering food grains to Schools:** In all the 35 sample schools where MDM was monitored by MI, MDM was supplied by SHG/NGO. Thus, food grains were directly supplied to the SHG/NGO.
- **(c) Regularity in delivering cooking cost to Schools:** In all the 35 sample schools where MDM was monitored by MI, MDM was supplied by SHG/NGO. Thus, cooking cost was directly supplied to the SHG/NGO.
- **(d) Social Equity**: In all the 35 schools (100%) where MDM was served to children, no discrimination (gender, caste and community) in cooking or serving or seating arrangements has been observed by MI.
- (e) Variety of Menu: Out of 35 sample schools where MDM was served to children, only 15 sample schools (43%) displayed their weekly menu, whereas 20 schools (57%) did not display their weekly menu. Out of the total schools (15), where weekly menu was displayed, 06 schools (40%) adhered to the menu displayed, whereas 09 schools (60%) did not adhere to the menu displayed. The reason being the school has to serve whatever meal they received from centralized kitchen/ SHGs.
- (f) Quality and Quantity of MDM: Out of 35 sample schools MDM was served to children, in 29 schools (83%) children were satisfied

- with the quality of meal, whereas in 06 schools (17%) the children were not satisfied with the quality of meal. Similarly, out of 35 sample schools where MDM was served to children, in 27 schools (77%) children were satisfied with the quantity of meal, whereas in 08 schools (23%) the children were not satisfied with the quantity of meal. In 29 schools (83%) children took MDM happily, whereas in 06 schools (17%) children were not happy with MDM.
- (g) Status of Cook: In all the 35 sample schools where MDM was monitored by MI, MDM was supplied by SHG/NGO. In 24 schools (69%) MDM was supplied by Bachat Ghat, whereas in 11 schools MDM was supplied by Iskon Food relief foundation. In 18 schools (51%) helpers were engaged to serve the meal to the children as the meal was prepared and supplied by SHG/NGO, whereas in 17 schools (49%) either teacher or students used to serve the meal.
- (h)Display of Information under RTE Act 2009: Only in 05 schools (14%) number of children availed MDM was displayed, whereas in 30 schools (86%) number of children availed MDM was not displayed. Display of MDM logo at prominent place was reported in 07 schools (20%), whereas in 28 schools (80%) MDM logo was not displayed.
- (i)Convergence with Other Schemes: In all the 35 schools MDM had convergence with SSA. School health cards of children were available in 34 schools (97%), whereas in 01 school (3%) school health cards of children were not available. School Health Card for each School child was maintained in 34 schools (97%), whereas in 01 school (3%) the same was not reported. In 32 schools (91%) children were given micronutrients (Iron, folic acid, vitamin - A dosage) and de-worming medicine in the schools through Medical and Health Department, whereas in 03 schools (9%) children were not given micronutrients (Iron, folic acid, vitamin - A dosage) and de-worming medicine in the schools through Medical and Health Department. Availability of the first aid medical kit was reported in 31 schools (89%), whereas in 04 schools (11%) the first aid medical kit was not reported. Potable water for drinking purpose was available in 28 schools (80%) in convergence with Drinking Water and Sanitation programme, whereas in 07 schools potable water for drinking purpose was available under other scheme.
- (j) Infrastructure for MDM: In all the 35 schools (100%) eating plates/ Tiffin for children taking MDM were available in the schools. The source of funding for eating plates was Bombay Municipal Corporation (BMC). In 34 schools (97%) separate toilets for the boys and girls were available, whereas in 01 school (3%) separate toilets for the boys and girls were not available. Source of potable water in all the 35 schools (100%) was tap.
- **(k) Community Participation:** The extent of participation by Parents/SMCs/Panchayat/ in daily supervision, monitoring was satisfactory. In 26 schools (74%), Gram Panchayat /SMC

participated in supervision and monitoring of MDM. In 15 schools (43%) social audit mechanism was adopted for MDM, whereas in 20 schools (57%) the same was not followed. Regarding frequency of discussion on MDM in SMC meetings, in 22 schools no discussion on MDM was held during SMC meeting, in 10 schools in three SMC meetings discussion on MDM was held. In 03 schools in five SMC meetings discussion on MDM was held.

- (I) Inspection and Supervision: Inspection register was available in 18 schools (51%), whereas in 17 schools (49%) inspection register was not available. Out of 35 sample schools where MDM was served to children, 14 schools (40%) had been inspected by state level MDM officials, 27 schools (77%) had been inspected by district level MDM officials; whereas 34 schools (97%) had been inspected by block level officials.
- (m) Impact: In 25 schools (71%) teachers /headmasters reported (as per their perception) that MDM improved the enrollment, whereas in 25 schools (71%) teachers reported that MDM improved attendance of children in schools and in 29 schools (83%) teachers reported that MDM improved general well being (nutritional status) of children.

#### District 4:(Dhule)

- (a) Regularity in serving MDM: Out of 35 sample schools visited by MI for MDM, in all the 35 sample schools (100%) MDM was served daily. Also, in all the 35 sample schools MDM was prepared on the day of school visit by MI.
- (b) Regularity in delivering food grains to Schools: In all the 35 sample schools (100%) where MDM was monitored by MI, received food grains regularly. Regarding delay in availability of food grains, out of 02 schools where buffer stock of one month was not available, in both the schools (100%) food grains was not available for less than 15 days. Regarding availability of buffer stock of one month, out of 35 schools where food grains was available regularly, 33 schools (94%) reported that buffer stock of one month was available, whereas 02 schools (6%) reported that the same was not available.
- **(c) Regularity in delivering cooking cost to Schools:** All the 35 sample schools (100%) where MDM was monitored by MI, did not receive cooking cost in advance. The duration of delay in all the 35 sample school was more than 30 days.
- (d) Social Equity: In all the 35 schools (100%) where MDM was served to children, no discrimination (gender, caste and community) in cooking or serving or seating arrangements was observed by MI.
- **(e) Variety of Menu:** Out of 35 sample schools where MDM was monitored by MI, in all the 35 sample schools (100%) MDM menu was displayed. Out of the 35 schools, where weekly menu was

- displayed, all the 35 sample schools (100%) adhered to the menu displayed. Daily menu includes rice, dal and vegetables. Wheat preparation is not included in MDM.
- (f) Quality and Quantity of MDM: Out of 35 sample schools where MDM was served to children, in 33 schools (94%) children were satisfied with the quality of meal, whereas in 02 schools (6%) the children were not satisfied with the quality of meal. Similarly, out of 35 sample schools where MDM was served to children, in 34 schools (97%) children were satisfied with the quantity of meal, whereas in 01 school (3%) the children were not satisfied with the quantity of meal. In 33 sample schools (94%) children took MDM happily, whereas in 02 schools (17%) children were not happy with MDM.
- (g) Status of Cook: Out of 35 sample schools where MDM was monitored by MI, in 14 schools (40%) MDM was supplied by SHG/Bachat ghat and in 21 schools (60%) MDM was prepared at school level by SMC. In all the 35 sample schools (100%) number of cooks and helpers were adequate to meet the requirement of the school. Out of 21 schools where MDM was prepared at school level, in 20 schools (95%) remuneration was not paid to cooks/helpers regularly, whereas in 01 school (5%) remuneration was paid to cooks/helpers regularly. In 04 sample schools (19%) Cooks/helpers belonged to SC, in 07 sample schools (33%) Cooks/helpers belonged to OBC.
- (h)Display of Information under RTE Act 2009: Date of receipt of food grains and its quantity was not displayed in any of the 35 sample schools (100%). Balance quantity of food grains utilized during the month was not displayed in any of the 35 sample schools. Display of MDM logo at prominent place was reported in 29 schools (83%), whereas in 06 schools (17%) MDM logo was not displayed.
- (i)Convergence with Other Schemes: In all the 35 schools MDM had convergence with SSA. School Health Card for each School child was maintained in 28 schools (80%), whereas in 07 schools (20%) the same was not reported. In 29 schools (83%) children were given micronutrients (Iron, folic acid, vitamin A dosage) and deworming medicine in the schools through Medical and Health Department, whereas in 06 schools (17%) children were not given micronutrients (Iron, folic acid, vitamin A dosage) and de-worming medicine in the schools through Medical and Health Department. Availability of the first aid medical kit was reported in 29 schools (83%), whereas in 06 schools (17%) the first aid medical kit was not reported. Potable water for drinking purpose was available in 21 schools (60%) in convergence with Drinking Water and Sanitation programme, whereas in 14 schools (40%) potable water for drinking purpose was available under other scheme.
- (j) Infrastructure for MDM: Pucca kitchen-shed cum store had

been constructed in 13 sample schools (37%). Out of 13 schools where pucca kitchen-shed cum store had been constructed it was being used in 12 schools (92%). Regarding storage of food grains, in 18 schools (54.5%) food grains / other ingredients were being stored in the classroom, in 09 schools (27.3%) food grains / other ingredients were being stored in the storeroom and in 06 schools (18.2%) food grains / other ingredients were being stored in other places. In 33 schools (94%) firewood was used for MDM preparation, whereas in 02 schools (6%) gas is used for MDM preparation. In 27 schools (77%) eating plates for children taking MDM were available in the school, whereas in 08 schools eating plates for children taking MDM were not available. In 33 schools (94%) separate toilets for the boys and girls were available, whereas in 02 schools (6%) separate toilets for the boys and girls were not available. Source of potable water in all the 35 schools (100%) was tap.

- (k) Community Participation: The extent of participation by Parents/SMCs/Panchayat/ in daily supervision, monitoring was satisfactory. In 34 schools (97%), Gram Panchayat /SMC participated in supervision and monitoring of MDM. The extent of monitoring MDM was daily in 05 schools (14%), in 09 schools (26%) monitoring MDM was weekly, in 06 schools(17%) monitoring MDM was fortnightly and in 15 schools (43%) monitoring MDM was monthly.
- (I) Inspection and Supervision: Inspection register was available in 32 schools (91%), whereas in 03 schools (9%) inspection register was not available. Out of 35 sample schools where MDM was served to children, 09 schools (26%) had been inspected by state level MDM officials, 21 schools (60%) had been inspected by district level MDM officials; whereas 32 schools (91%) had been inspected by block level officials.
- (m) Impact: In 22 schools (63%) teachers /headmasters reported (as per their perception) that MDM improved the enrollment, whereas in 23 schools (66%) teachers reported that MDM improved attendance of children in schools and in 29 schools (83%) teachers reported that MDM improved general well being (nutritional status) of children.

# FIRST HALF YEARLY MONITORING REPORT OF CENTRE FOR DEVELOPMENT COMMUNICATION AND STUDIES (CDECS) ON MDM FOR THE STATE OF MAHARASHTRA FOR THE PERIOD OF

1<sup>st</sup> April, 2013 to 30<sup>th</sup> September, 2013

#### FOR THANE DISTRICT

Name of the Monitoring Institution	CENTRE FOR DEVELOPMENT COMMUNICATION AND STUDIES (CDECS)
Period of the report	1 <sup>st</sup> April, 2013 to 30 <sup>th</sup> September, 2013
Name of the District	Thane
Date of visit to the Districts/EGS/Schools	4 <sup>th</sup> September, 2012 to 3 <sup>rd</sup> October, 2013

# 1. REGULARITY IN DELIVERING FOOD GRAINS TO SCHOOL LEVEL

(i) Is school receiving food grain regularly? If there is delay in delivering food grains, what is the extent of delay and reasons for the same?

Out of 29 sample schools where MDM is either cooked or supplied by SHG, 25 sample schools (86%) received food grains regularly, whereas 04 schools (14%) did not receive food grains regularly. Out of 04 schools where food grains were not supplied regularly, 01 school



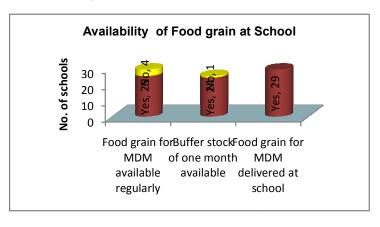
(25%) did not receive food grains for less than 15 days. 02 schools (50%) did not receive food grains for 16-30 days. 01 school (25%) did not receive food grains for more than 30 days.

Table 1: Regular Supply of food grain in Schools

	Number	Percentage (%)
Yes	25	86
No	04	14

#### (ii) Is Buffer stock of one-month's requirement maintained?

Regarding availability of buffer stock of one month, out of 25 schools where food grains were available regularly, 24 sample schools (96%) reported that buffer stock for one month was available, whereas 01 sample school



(4%) reported that buffer stock of one month was not available.

Table 3: Buffer Stock of one-month's requirement maintained

	Number	Percentage (%)
Yes	24	96
No	01	4

#### (iii) Is the food grains delivered at the school?

Out of 29 schools where MDM was prepared at school, in all the 29 sample schools (100%) food grains were delivered at school.

Table 4: Food grains delivered at Schools

	Number	Percentage (%)
Yes	29	100
No	0	0

### (iv) Quality of Food grains

Out of 29 schools where MDM was prepared at school, in all the 29 sample schools (100%) food grains were of "A" quality decided by FAQ,



# (V) Whether food grains are released to school after adjusting the unspent balance of the previous month?

In all the 29 schools (100%) food grains is released to school after adjusting the unspent balance of the previous month.

#### 2. Timely release of funds

None of the 36 sample schools (100%) received funds related to MDM in time. The duration of delay of release of funds from district to block/school was less than one month in 01 sample school (3%), about three months in 24 sample schools (67%) and six months in 11 sample schools (30%). Similarly duration of delay of release of funds from block to school was less than one month in 04 sample schools (11%), three months in 20 sample schools (56%) and six months in 12 sample schools (33%).

# 3. REGULARITY IN DELIVERING COOKING COST TO SCHOOL LEVEL

(i) Is school receiving cooking cost in advance regularly? If there is delay in delivering cooking cost what is the extent of delay and reasons for it?

06 schools (21%) received cooking cost in advance, whereas 23 schools (79%) did not receive cooking cost in advance. The duration of delay in all the 23 sample schools was more than 30 days.

Table 6: Regularity in delivering Cooking Cost

	Number	Percentage (%)
Yes	06	21
No	23	79

# (ii)In case of delay, how schools manage to ensure that there is no disruption in the feeding programme?

The Schools and SHG/ Bachat Ghat arrange food materials and firewood on hired basis to manage MDM cooking. Sometimes, headmaster/teacher contributes for cooking cost or as per availability of funds in SMC account they use the money for some time for MDM, too.

#### 4. STATUS OF COOKS

# (i) Who cooks and serves the meal? (Cook/helper appointed by the Department or Self Help Group, or NGO or Contractor)

Out of 36 sample schools where MDM was monitored by MI, in 29 sample schools (81%) MDM was either supplied by SHG/ Bachat ghat or cooked by cook of SHG/Bachat ghat at school. In 07 schools (19%) MDM was supplied by NGO viz. Iskon Food Relief Foundation and Naik Foundation.

# (ii) Is the number of cooks and helpers adequate to meet the requirement of the school?

In all the 29 sample schools (100%) where MDM was prepared at school level, number of cooks and helpers was adequate to meet the requirement of the school.

#### (iii) What is remuneration paid to cooks/helpers?

Cooks were paid fixed honorarium of Rs. 1000 per month.

#### (iv) Are the remuneration paid to cooks/helpers regularly?

Out of 29 schools where MDM was prepared at school level, in 24 schools (83%) remuneration was not paid to cooks/helpers regularly, whereas in 05 schools (17%) remuneration was paid to cooks/helpers regularly.

### (v) Social Composition of cooks /helpers? (SC/ST/OBE/Minority)

Out of 17 schools where MDM was prepared at school level by the cook of SHG/Bachat Ghat, in 04 schools (23%) cooks were Schedule caste (SC), in 11 schools (65%) cooks were Scheduled tribes and in 02 schools (12%) cooks were OBC category.

# (v) Availability of training module for cook-cum-helpers and training to them?

Availability of training module for cook-cum-helpers was not reported in any of 36 sample schools (100%). Also, training was not imparted to cook-cum-helpers in any of 36 sample schools (100%).

# (vi) Cook-cum-helpers were engaged to serve the meal to the children in case the meal is prepared and transported by Centralized kitchen/NGO

Out of 12 schools where MDM was prepared and supplied by SHG/Bachat ghat/NGO, in 06 schools (50%) helpers were engaged to serve the meal to the children, whereas in 06 schools (50%) either teacher or students used to serve the meal.

#### (vii) Health check-up of cook-cum-helpers

Health check-up of cook-cum-helpers was not reported in any of the 36 sample schools visited by MI for MDM.

#### **5. REGULARITY IN SERVING MEAL**

Whether the school is serving hot cooked meal daily? If there was interruption, what was the extent and reasons for the same?

Serving hot cooked meal in the schools is the key purpose of the whole MDM programme. Out of 36 sample schools visited by MI for MDM, in all the 36 sample schools (100%) MDM was served daily. Also, in all the 36 sample schools MDM was prepared on the day of school visit by MI.

#### **6. QUALITY & QUANTITY OF MEAL**

#### Feedback from children on

# (i) Quality of meal Out of 36 sample

schools where MDM was served to children, in 35 schools (97%) children were satisfied with the quality of meal, whereas in 01 school (3%) children were not satisfied with the quality of meal.

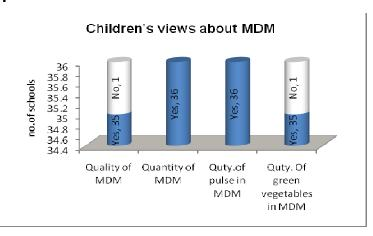


Table 9: Children Satisfied with the quality of meal

	Number	Percentage (%)
Yes	35	97
No	01	3

#### (ii) Quantity of meal

Similarly, out of 36 sample schools where MDM was served to children, in all the 36 sample schools (100%) children were satisfied with the quantity of meal.

Table 10: Children Satisfied with the quantity of meal

	Number	Percentage (%)
Yes	36	100
No	0	0

#### (iii) Quantity of pulses and green leafy vegetables per child

In all the 36 sample schools (100%) children were satisfied with quantity of pulse in MDM. Regarding quantity of leafy vegetables in MDM, in 35 sample schools (97%) children were satisfied.





### (iv) Use of double fortified salt/lodized salt

In all the 19 sample schools (100%) where MDM was lodized salt in MDM was reported.

# (v) Acceptance of the meal amongst the children

In all the 36 sample schools (100%) children take MDM happily.

(vi) Method/ Standard gadgets/equipment for measuring the quantity of food to be cooked and served.



Availability of weighing machine was reported only in 10 schools (28%), whereas in 26 schools (72%) availability of weighing machine was not reported. Regarding weighing of food grains before MDM preparation was reported only in 07 schools (70%), whereas in 03 schools (30%) the same was not followed.

#### 7. VARIETY OF MENU

# (i) Has the school displayed its weekly menu, and is it able to adhere to the menu displayed?

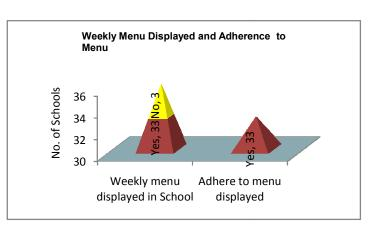
Out of 36 sample schools where MDM was monitored by MI, in 33 sample schools (92%) MDM menu was displayed, whereas in 03 schools (8%) MDM menu was not displayed. Out of the 33 schools, where weekly menu was displayed, all the 33 sample schools (100%) adhered to the menu displayed.

Table 8: School displayed its weekly Menu

	Number	Percentage (%)
Yes	33	92
No	03	8

# (ii) Whether menu includes locally available ingredients?

Menu includes locally available ingredients in the 33 sample schools (92%), whereas in 03 sample schools (8%) the same was not followed.



# (iii) Whether menu provides required nutritional and calorific value per child?

MDM menu provides required nutritional and calorific value per child in all the 36 sample schools (100%).

# 7. (ii) Is there variety in the food served or is the same food served daily?

There was variety in the food served for MDM. It includes rice and different variety of pulses. This includes Khichdi (with different pulses on different days), Rice, dal and vegetables, Rice, dal and vegetables. The dal is prepared on various days of different tastes i.e. without spices and only with heeng and rai (plain dal). Thus, on every week days the menu is different with different dal and vegetables. But largely the menu is rice based on their traditional tastes.

# (iii) Does the daily menu include rice / wheat preparation, dal and vegetables?

Daily menu includes rice, dal and vegetables. Wheat preparation is not included in MDM.

# c) If children were not happy, please give reasons and suggestions to improve.

In the sample schools where MDM is supplied by Iskon food relief foundation the quality of MDM was good, whereas in the sample schools where MDM is supplied by SHG/Bachat Ghat, children complained about its quality. According to them the MDM was tasteless. Hence, Children brought tiffin box/ lunch box with them. They used to take their home cooked food and after that they used to take MDM supplied by Bachat ghat. If taste of MDM was not good they used to throw it. Also, the quantity of MDM supplied to schools as per number of children was less than the number of children attended school.

### 8. Display of Information under RTE Act 2009

### (i) Whether information related to MDM displayed

### a) Date of receipt of food grains and its quantity

Date of receipt of food grains and its quantity was not displayed in any of the 36 sample schools (100%).

### b) Balance quantity of food grains utilized during the month

Balance quantity of food grains utilized during the month was not displayed in any of the 36 sample schools (100%).

### c) Other ingredients purchased and utilized

Other ingredients purchased and utilized were not displayed in any of the 36 sample schools (100%).

#### d) Number of students availed MDM

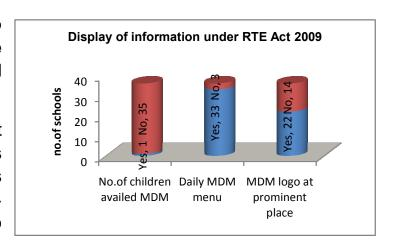
Number of students availed MDM was displayed in 01 school (3%), whereas in 35 schools (97%) the same was not displayed.

### e) MDM daily menu

MDM daily menu was displayed in 32 sample schools (89%).

### (ii) Display of MDM logo at prominent place preferably outside wall of the school

Display of MDM logo at prominent place was reported in 22 schools (61%), whereas in 14 schools (39%) MDM logo was not displayed.



#### 9. TRENDS

# Extent of variation (As per school records vis-à-vis Actual on the day of visit)

No.	Details	On the day of visit
i.	Enrollment (2011)	8206
ii	Enrollment (2012)	7678
iii	Enrollment (2013)	7452
iv.	No. of children attending the school on the day of visit	6629
iii.	No. of children availing MDM as per MDM Register (last day)	6601
iv	No. of children availing MDM as per MDM Register (visit day)	6532

V.	No. of children actually availing MDM on the day of visit (last day)	6601
V1	No. of children actually availing MDM on the visit day	6532

As per the above figures 89% of the children attended schools against 2013 enrolment. 99% of children availed MDM as per MDM register on the last day and 98.5% of children availed MDM as per MDM register on the day of visit by MI. Regarding percentage of children actually availed MDM on the last day and the visit day was 99% and 98.5% respectively.

#### 10. SOCIAL EQUITY

# (i) Did you observe any gender or caste or community discrimination in cooking or serving or seating arrangements?

In all the 36 schools (100%) where MDM was served to children, no discrimination (gender, caste and community) in cooking or serving or seating arrangements has been observed by MI.

Table 7: Gender/Caste/Community discrimination in Cooking/Serving/ Seating arrangements

	Number	Percentage (%)
Yes	0	0
No	36	100

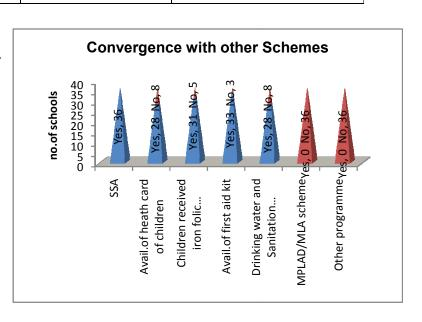
# 11. Convergence with Other Schemes

### (i) SSA

In all the 36 sample schools (100%) MDM had convergence with SSA.

### (ii) School Health Programme

(a) Is there school Health Card maintained for each



#### child?

School Health Card for each School child was maintained in 28 schools (78%), whereas in 08 schools (22%) the same was not reported.

#### (b) What is the frequency of health check-up?

In all the 28 schools (100%) where School Health Card for child was maintained, the frequency of health check-up was yearly.

# (c) Whether children are given micronutrients (Iron, folic acid, vitamin – A dosage) and de-worming medicine periodically?





In 31 schools (86%) children were given micronutrients (Iron, folic acid, vitamin – A dosage) and de-worming medicine in the schools through Medical and Health Department, whereas in 05 schools (14%) children were not given micronutrients (Iron, folic acid, vitamin – A dosage) and de-worming medicine in the schools through Medical and Health Department.

Table12: Children given micronutrients

	Number	Percentage (%)
Yes	31	86
No	05	14

### (d) Who administers these medicines and at what frequency?

These medicines were administered by school teachers in the schools with support from health department. Out of 31 schools where children were given micronutrients, the frequency of these medicines was yearly in all the 31 sample schools (100%).

## (e) Whether height and weight record of the children is being indicated in the school health card?

Out of 28 schools where school health card was maintained in 15 schools (54%) height and weight mentioned in health card, whereas in 13 schools (46%) height and weight record of the children is not indicated in the school health card.

#### (f) Whether any referral during the period of monitoring?

Referral services had not been provided to children during the period of monitoring.

# (g) Instances of medical emergency during the period of monitoring Instances of medical emergency had not been reported during the period of monitoring.

#### (h) Availability of the first aid medical kit in the schools

Availability of the first aid medical kit was reported in 33 schools (92%), whereas in 03 schools (8%) the first aid medical kit was not reported.

#### (i) Dental and eye check-up included in the screening

Dental and eye check-up was included in the screening in 15 schools (42%), whereas in 21 schools (58%) dental & eye check-up was not included in the screening.

## (j) Distribution of spectacles to children suffering from refractive error

Distribution of spectacles to children suffering from refractive error was reported in 07 sample schools (19%), whereas in 29 sample schools (81%) the distribution of the same was not reported.

### (iii)Drinking Water and Sanitation programme

# (a) Whether potable water is available for drinking purpose in convergence with Drinking Water and Sanitation programme?

Potable water for drinking purpose was available in 28 schools (78%) in convergence with Drinking Water and Sanitation programme, whereas in 08 schools (22%) potable water for drinking purpose was available under other schemes.

### (iv) MPLAD/ MLA Scheme

MDM scheme did not receive any support under MPLAD/MLA scheme in any of 36 sample schools (100%).

#### (v) Any other Department/Scheme

MDM scheme did not receive any support from other department/Scheme. Also, the schools were not aware of such programme from which converge with for better implementation of MDM in the schools.

#### **12. INFRASTRUCTURE**

#### 1. Kitchen-cum-Store

#### a) Is a pucca kitchen shed-cum-store:

In 12 schools (33%) pucca kitchen shed-cum-store had been constructed, whereas in 24 schools (67%) pucca kitchen shed-cum-store had not been constructed.





### (i) Constructed and in use

Out of 12 schools where pucca kitchen-shed cum store had been constructed it was being used in 11 schools (92%).

### (ii) Constructed but not in use

In 01 school (8%) pucca kitchen-shed cum store was constructed, but it was not in use.

### (iii) Under construction

Pucca kitchen shed cum store was under construction in 04 schools.

### (iv) Under which scheme Kitchen-cum-store constructed

Kitchen-cum-store was constructed under SSA civil work.

# b. In case the pucca kitchen shed is not available, where is the food being cooked and where the food grains /other ingredients are being stored?

In the sample schools visited by MI where pucca kitchen shed cum store is not constructed for preparing MDM, food is being cooked either in open, or in classroom.

Regarding storage of food grains, in 21 schools (72%) food grains / other ingredients are being stored in the classroom, in 04 schools (14%) food grains / other ingredients are being stored in the storeroom and in 04 schools (14%) food grains / other ingredients are being stored in others place.

#### d) What is the kind of fuel used?

In 07 schools (41%) firewood is used for MDM preparation, whereas in 10 schools (59%) LPG gas is used for MDM preparation.

## e) Whether on any day there was interruption due to non availability of firewood or LPG?

In case of non-availability of LPG, firewood was used for MDM preparation. In the sample schools where firewood was used for MDM preparation, there was no problem in supply of firewood. Hence, preparation of MDM was not affected in the sample schools.


#### 2. Kitchen devices

# i) Whether utensils used for cooking food are adequate? Source of funding for cooking and serving utensils

Utensils used for cooking and serving food are adequate in all the 17 sample schools (100%), where MDM is prepared at school by the cook of Bachat Ghat. Source of funding for cooking and serving utensils was either MDM department or school facility grant or community in the sample schools.

# ii) Whether eating plates etc are available in the school? Source of funding for eating plates?

In 28 schools (78%) eating plates for children taking MDM are available in the school, whereas in 08 schools (22%) eating plates for children





taking MDM was not available. The source of funding for eating plates was either MDM department or community or others.

#### 3. Availability of Storage bins

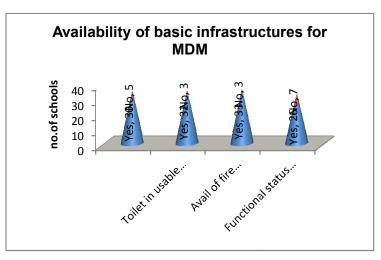
# (i) Whether storage bins are available for food grains? Source of their procurement

In 12 schools (41%) storage bins are available for food grains, whereas in 17 schools (59%) storage bins are not available.

#### 4. Toilets in the school

### (i) Availability of separate toilet for the boys and girls

Availability of toilets was reported in 35 sample schools (97%), whereas in 01 sample school (3%) the toilet was not available. In 30 schools (86%) separate toilet for the boys and girls were available, whereas in 05 schools (14%) separate toilets for the boys and girls were not available.



#### (ii) Are toilets usable?

In 32 schools (91%) toilets are usable, whereas in 03 schools (9%) toilets are not usable.

#### 5. Availability of potable water

#### (i) Source of potable water in the school

Availability of potable water was reported in 33 sample schools. Regarding source of drinking water, in 06 schools (18%) it was hand pump, in 07 schools (21%) it was bore well and in 20 schools (61%) it was tap water.

#### 6. Availability of fire extinguisher

Availability of fire extinguisher was reported in 33 sample schools (92%), whereas in 03 schools (8%) the availability of same was not reported. Regarding functional status of fire extinguisher, the same was reported in 26 schools (79%) out of 33 schools where the availability of fire extinguisher was reported, whereas in 07 schools (21%) the functional status of the same was not reported.



#### 7. IT infrastructure available at school level

### (a) Number of computers available in the school

Computers were available in 28 sample schools (78%), whereas in 08 schools (22%) computers were not available.

### (b) Availability of internet connection

In 05 schools (18%) internet connection was available out of 28 schools where computers were available, whereas in 23 schools (82%) internet connection was not available.

### (c ) Using any IT enabled services (e learning)

In all the 05 schools (100%) where internet connection was available, the schools were using IT enabled services.

### 13. SAFETY & HYGIENE

### (i) General Impression of the environment, Safety and hygiene

Out of 36 sample schools where MDM was served to children, MDM impact on safety was reported very good in 04 schools (11%), good in 20 schools (56%) and in 12 schools (33%) the same was average. MDM reported cleanliness impact on (hygiene) was reported very good in 04 schools (11%), good in 20 schools (56%) and



in 12 schools (33%) the same was reported average. In 04 schools (11%) MDM impact in maintaining discipline amongst children was found very good in 18 schools (50%) the same was reported good and in 14 schools (39%) the same was reported average.

#### ii. Are children encouraged to wash hands before and after eating?

In 12 schools (33%) children were encouraged to wash hands before taking MDM, whereas in 34 schools (94%) children washed their hands after taking MDM.

### iii. Do the children take meals in an orderly manner?

In 29 schools (81%) children took meals in an orderly manner, whereas





in 07 schools (19%) children were not in order while taking MDM.

#### iv. Conservation of water?

Out of 36 schools where MDM was served to children, in 17 schools (49%) children conserved water while washing food plates, while in 18 schools (51%) the same was not followed.

# v. Is the cooking process and storage of fuel safe, not posing any fire hazard?

In all the 17 schools where MDM was prepared in school cooking process and storage of fuel were safe, not posing any fire hazard.

#### 14. COMMUNITY PARTICIPATION

# (i) Extent of participation by Parents/ SMCs/ Panchayat /Urban bodies in daily supervision, monitoring & participation

The extent of participation by Parents/SMCs/Panchayat/ in daily supervision, monitoring was satisfactory. In all the 36 sample schools (100%), Gram Panchayat /SMC participated in supervision and monitoring of MDM. The extent of monitoring MDM was daily in 01 school (3%), in 07 schools (19.4%) monitoring MDM was weekly, in 06 schools (17%) monitoring MDM was fortnightly, in 15 schools (42%) monitoring MDM was monthly and, in 07 schools (19.4%) monitoring MDM was more than two months.

# (ii) Is any roster being maintained of the community members for supervision of the MDM?

No such roster is being maintained by the community members for supervision of the MDM.

### (iii) Is any social audit mechanism in the school?

In 28 schools (78%) social audit mechanism was adopted for MDM, whereas in 08 schools (22%) the same was not followed.

### (iv) Number of meetings of SMC held during the monitoring period

In 05 schools (14%) no SMC meeting was held, in 10 schools (28%) less than 6 SMC meetings were held, in 18 schools (50%) 6 to 11 SMC meetings were held and in 03 schools (8%) 12 SMC meetings were held in last one year.

## (v) In how many of these meetings issues related to MDM were discussed?

Regarding frequency of discussions on MDM in SMC meetings, in 06 schools (17%) no discussion on MDM was held during SMC meeting, in 12 schools (33%) in one SMC meeting discussion on MDM was held. In 14 schools (39%) in two SMC meetings discussion on MDM was held. In 04 schools (11%) in three SMC meetings discussion on MDM was held.

#### 15. INSPECTION & SUPERVISION

#### i) Is there any inspection register available at school level?

Inspection register was available in 33 schools (92%), whereas in 03 schools (8%) inspection register was not available.

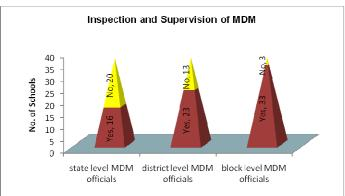
#### (ii)Whether school has received any funds under MME component?

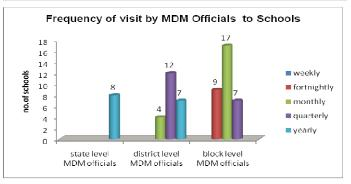
School has not received any funds under MME component in any of 36 sample schools (100%).

(iii) Has the mid day meal programme been inspected by any state/district/block level officers/officials? Frequency of such

inspections.

Out of 36 sample schools where MDM was served to children, 16 schools (44%) had been inspected by state level MDM officials, schools (67%) had been inspected by district level MDM officials; whereas 33 schools (92%) had been inspected by block level officials. Thus, monitoring by State and district officials was not a regular phenomenon. The frequency of MDM state level officials was yearly in all





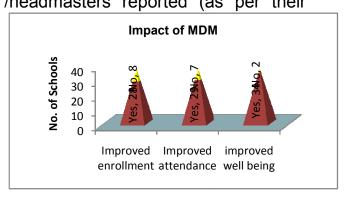
the 16 schools (100%). The frequency of MDM district level officials inspection was monthly in 04 schools (17.4%), quarterly in 12 schools (52.2%) and yearly in 07 schools (30.4%). The frequency of MDM block

level officials inspection was fortnightly in 09 schools (27%), monthly in 17 schools (52%) and quarterly in 07 schools (21%).

#### **16. IMPACT**

i) Has the mid day meal 'improved the enrollment, attendance of children in school, general well being (nutritional status) of children? Is there any other incidental benefit due to serving cooked meal in schools?

In 28 schools (78%) teachers /headmasters reported (as per their perception) that MDM improved the enrollment, whereas in 29 schools (81%) teachers reported that MDM improved attendance of children in schools and in 34 schools (94%) teachers reported that MDM improved general well (nutritional being status) of children.



#### (ii)Whether mid day meal has helped in improvement of the social harmony?

In 30 schools (83%) mid day meal has helped in improvement of the social harmony.

#### 17. Grievance Redressal Mechanism

(i) Is any grievance mechanism in the district for MDMS?

There is no grievance mechanism in the district for MDMS.

(ii)Whether district/block/school having any toll free number?

Not Available

### Assessment Report of Centralized Kitchen / Kitchen run by SHG/ agency

S.No.	Particulars	Status			
1.	Details of kitchen visited	Name	Iskon Food relief Foundation, Thane		Remarks
		Address	Block Palghar		
		Date of visit	26/9/2013		
		Contact person	Mr. Raju Nair (Mob.9209	9945818)	
2.	MDM supply	MDM Supply	cooking started time :	5AM	<u>-                                    </u>
	details		chool catering to:	549	
	uetalis		nildren catering to:	52500	
		Approximate		10190 sqft.	
		Location of th		On main road	
		Surroundings		clean	
		Accessibility:		Easy	
3.	Infrastructural facilities	The space was adequate, the surrounding is clean, well lit and has proper ventilation.  It has proper facilities for storage washing, food assembly and cooking etc.  Looking to the cleanliness it can be rated 3 on 3 point scale i.e. good.			
4.	Procurement & Storage of food items	The food grains were supplied by the department on monthly basis. Only rice is supplied to the kitchen from the department. The other groceries namely pulse, spices, oil etc. were procured on weekly basis. The vegetables were procured daily/ every alternate day depending upon the kind of vegetables and its time to get perished. Mostly the grocery items were procured weekly.  The storage and keeping of pulse, spices and vegetables were formed proper in the covered container and vegetables in the covered and airy vessels and in refrigerators in proper and hygienic manner.  The cereals were stored in bags and then transferred to metal boxes (S.S. container) before its use in cooking. The oil was kept in metal tin. The pulses were kept in plastic bags.  Also the kitchen gets clean the grains with mechanized process as a result the grains found very clean.			
		The problem of stones in the grains, insects, over ripeness and bad odor			

		is not reported.
		The pulses and other items spices, oil etc were Agmark and packed properly. It reported use of the iodized salt of Top brand.
		The bags were kept on the floor.
5.	Water Source, availability and storage	The water source was tap into tank and pump. The water storage container was covered properly.  All the items were washed before preparation.
6.	Preparation	Khichdi was cooked. The fuel used is LPG and electricity used for boilers. All the cooked items were kept covered.
		There is no any time lapse between preparation & packing. The foods were in kept in steel drums in which the were sent to schools. The packing container was found neat and clean and properly washed with detergents and liquids.  The kitchen had sufficient number of tiffins.
		The whole process of distribution took 3-4 hours.
7.	Management of leftover food	It was properly disposed at dumping station of Nagar Pailka.
8.	Dish Washing	Utensils were cleaned with liquid soap/ detergent, scrubber and water in proper way.
9.	Organization chart	Kitchen in-charge 2; store in-charge 1; purchase in-charge 1; Head cook 1; cooks 19; handlers and distributors 29; cleaners/ sweepers 20
10.	Personal Hygiene practices	The personal hygiene was well maintained by the personnel and it has been observed the cleanliness of uniforms, cook and persons in the kitchen wearing headgears and with well groomed hairs. Fingernails were short and clean. No case of gutka/ smoking has been observed.
		No persons were suffering from cough and cold, boils, sore throat, vomiting and skin diseases. Their regular checkups were practiced and observed by the kitchen administration.  There was proper arrangement of toilets. Food handlers use gloves while handling food.
11.	Kitchen waste disposal	The kitchen was provided with garbage bins and it was well equipped with lids. The area/ vicinity reported clean. The garbage was cleaned at frequent intervals and bins were clean and hygienic.
12.	Food transportation	Transportation of food containers was done by 29 vans. It is simple vehicle without facility of refrigeration.
		The food was kept on the van properly which was covered, clean and dry

		accompanied by the person who took care.	
13.	Food Evaluation	It was reported Good in terms of appearance, taste, smell, texture as far as sensory evaluation is concerned. The overall acceptability is Good.	
14.	Observation & Comments of MI	<ul> <li>Good efforts were made by the Iskon centralized kitchen with required cleanliness and hygiene.</li> <li>The commodities were reported of standard brand, agmark and good quality oil. Use of iodized salt has been reported.</li> <li>Wheat based food may be introduced in the MDM.</li> <li>The kitchen is certified with IS 22000:2005</li> <li>The kitchen is inspected weekly by the education department / Superintendent MDM.</li> <li>Children also brought to the kitchen to see the cooking procedure of MDM.</li> <li>Good work and proper management has been reported.</li> </ul>	

	List of Schools - District Thane								
			Sample Schools						
SI.No.	School Name	Category of school	urban areas	Special training centres	Civil works sanctioned	NPEGEL Schools	Minimum of 3 CWSN	CALP	KGBV
1	Z.P. Upper primary School Sangode	UPS		0 = 0	O &	20)	1	1	<u>×</u>
2	Z.P. Primary School Poman	PS							
3	Z.P. Upper Primary School Tenbhode	UPS					1		
4	Z.P. Upper Primary School Dahanu No. 1	UPS					1	1	
5	T.M.C Upper Primary School No. 37	UPS	1				i i		
6	Z.P. Upper Primary School Kaman	UPS					1	1	
7	Z.P. Upper Primary School Ghotsai	UPS			1		1		
8	Z.P. Primary School Vagulsar	PS			1		'		
9	Z.P. Primary School Pardhipada	PS			I I		1		
		PS					<u> </u>		
10	Z.P. Primary School Vadhne Hardipada	PS	4						
11 12	T.M.C Primary School No. 90	PS	1						
	T.M.C Primary School No. 82	PS	ı						-
13	Z.P. Primary School Pachavmail	UPS							
14	Z.P. Upper Primary School Govali	UPS	_						
15	T.M.C Upper Primary School No. 22		1						-
16	T.M.C Upper Primary School No. 68	UPS	1						
17	Z.P. Primary School Sakhare	PS							
18	Z.P. Primary School Govade	PS							
19	Z.P. Upper Primary School Navjivan	UPS							
20	T.M.C School No. 44 Bhiwandi Nijampur	UPS	1						1
21	T.M.C Upper Primary School No. 23	UPS	1						
22	Z.P. Upper Primary School Damle	UPS							
23	Z.P. Upper Primary School Urdu Palghar	UPS							
24	Z.P. Upper Primary School Ranshet	UPS					1		
25	Z.P. Primary School Vadhane Sadakpada	PS							
26	Z.P. Urdu Upper Primary School Satpati	UPS			1		1	1	
27	T.M.C Upper Primary School No. 38	UPS	1					1	
28	T.M.C Upper Primary School No. 28	UPS	1				1		
29	Z.P. Upper Primary School Dhumkhet	UPS					1	1	
30	T.M.C Upper Primary School No. 11 Rabodi	UPS	1				1	1	
31	T.M.C. Primary School No. 83, Betawade	PS	1					1	
32	Z.P. Upper Primary School Kalhair	UPS					1	1	
33	K.G.B.V Aashaghar								1
34	Z.P Primary School Masvan	PS							
35	Z.P. Primary School Funspada	PS							
36	K.G.B.V Jawahar								1
37	Z.P. Upper Primary School Kevli	UPS					1		
38	K.G.B.V Vikramgarh								1
39	K.G.B.V Talasari						İ		1
40	Z.P. Primary School Bapane	PS					İ		
	Total		11	0	3	0	13	9	4

# FIRST HALF YEARLY MONITORING REPORT OF CENTRE FOR DEVELOPMENT COMMUNICATION AND STUDIES (CDECS) ON MDM FOR THE STATE OF MAHARASHTRA FOR THE PERIOD OF

1<sup>st</sup> April, 2013 to 30<sup>th</sup> September, 2013

#### FOR NASHIK DISTRICT

Name of the Monitoring Institution	CENTRE FOR DEVELOPMENT COMMUNICATION AND STUDIES (CDECS)
Period of the report	1 <sup>st</sup> April, 2013 to 30 <sup>th</sup> September, 2013
Name of the District	Nashik
Date of visit to the Districts/EGS/Schools	4 <sup>th</sup> September, 2013 to 30 <sup>th</sup> September, 2013

### 1. REGULARITY IN DELIVERING FOOD GRAINS TO SCHOOL LEVEL

(i) Is school receiving food grain regularly? If there is delay in delivering food grains, what is the extent of delay and reasons for the same?

All the 33 sample schools (100%) where MDM was monitored by MI, received food grains regularly.

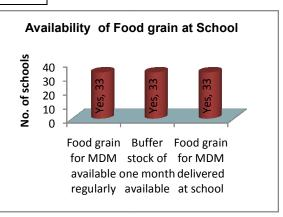
Table 1: Regular Supply of food grain in Schools

	Number	Percentage (%)
Yes	33	100
No	0	0



### (ii) Is Buffer stock of one-month's requirement is maintained?

Regarding availability of buffer stock of one month, out of 33 schools where food grains were available regularly, all the 33 sample schools (100%) reported that buffer stock of one month was



available.

Table 3: Buffer Stock of one-month's requirement maintained

	Number	Percentage (%)
Yes	33	100
No	0	0

#### (iii) Is the food grains delivered at the school?

Out of 33 schools where MDM was prepared at school, in all the 33 sample schools (100%) food grains were delivered at school.

Table 4: Food grains delivered at Schools

	Number	Percentage (%)
Yes	33	100
No	0	0

#### (viii) Quality of Food grains

In 31 sample schools (94%) food grain of "A" quality was decided by FAQ, whereas in 02 schools (6%) food grain was not of "A" quality.

### (v) Whether food grains are released to school after adjusting the unspent balance of the previous month?

In all the 33 schools (100%) food grains were released to school after adjusting the unspent balance of the previous month.

#### 2. Timely release of funds

Out of 33 sample schools visited by MI for MDM, 28 sample schools (85%) did not receive funds related to MDM timely, whereas 05 sample schools (15%) received funds related to MDM timely. The duration of delay of release of funds from district to block/school was less than one month in 04 sample schools (14%), three months in 16 sample schools (57%) and six months in 08 sample schools (29%). Similarly duration of delay of release of funds from block to school was less than one month in 07 sample schools (25%), three months in 17 sample schools (61%) and six months in 04 sample schools (14%).

### 3. REGULARITY IN DELIVERING COOKING COST TO SCHOOL LEVEL

## (ii) Is school receiving cooking cost in advance regularly? If there is delay in delivering cooking cost what is the extent of delay and reasons for it?

All the 33 sample schools (100%) where MDM was monitored by MI did not receive cooking cost in advance. The duration of delay in all the 33 sample schools was more than 30 days.

Table 6: Regularity in delivering Cooking Cost

	Number	Percentage (%)
Yes	0	0
No	33	100

### (ii)In case of delay, how schools manage to ensure that there is no disruption in the feeding programme?

The Schools and SHG/ Bachat Ghat arranged food materials and firewood on hired basis to manage MDM cooking. Sometimes, headmaster/ teacher contribute for cooking cost or as per availability of funds in SMC account they used the money for some time for MDM, too.

#### 4. STATUS OF COOKS

### (i)Who cooks and serves the meal? (Cook/helper appointed by the Department or Self Help Group, or NGO or Contractor)

Out of 33 sample schools where MDM was monitored by MI, in 11 schools (33%) MDM was supplied by SHG/ Bachat Ghat and in 22 schools (67%) MDM was either prepared at school level by SMC or by cook of Bachat Ghat.

### (ii) Is the number of cooks and helpers adequate to meet the requirement of the school?

In all the 22 sample schools (100%) where MDM was prepared at school level, number of cooks and helpers was adequate to meet the requirement of the school.

#### (iii) What is remuneration paid to cooks/helpers?

Cooks were paid fixed honorarium of Rs. 1000 per head per month.

#### (iv) Are the remuneration paid to cooks/helpers regularly?

Out of 22 schools where MDM was prepared at school level, in 17 schools (77%) remuneration was not paid to cooks/helpers regularly, whereas in 05 schools (23%) remuneration was paid to cooks/helpers regularly.

#### (v) Social Composition of cooks /helpers? (SC/ST/OBC/Minority)

Out of 22 schools where MDM was prepared at school level, in 02 schools (9%) cooks were Schedule caste (SC), in 09 schools (41%) cooks were Scheduled tribes, in 05 schools(23%) cooks were OBC and in 06 schools (27%) cooks were from general category.

### (ix) Availability of training module for cook-cum-helpers and training to them?

Availability of training module for cook-cum-helpers was not reported in any of 33 sample schools (100%). Also, training was not imparted to cook-cum-helpers in any of 33 sample schools (100%).

# (x) Cook-cum-helpers were engaged to serve the meal to the children in case the meal is prepared and transported by Centralized kitchen/NGO





Out of 11 schools where MDM was prepared and supplied by SHG/Bachat Ghat, in 07 schools (64%) helpers were engaged to serve the meal to the children, whereas in 04 schools (26%) either teacher or students used to serve the meal.

#### (xi) Health check-up of cook-cum-helpers

Health check-up of cook-cum-helpers was not reported in any of the 33 sample schools visited by MI for MDM.

#### 5. REGULARITY IN SERVING MEAL

Whether the school is serving hot cooked meal daily? If there was interruption, what was the extent and reasons for the same?

Serving hot cooked meal in the schools is the key purpose of the whole MDM programme. Out of 33 sample schools visited by MI for MDM, in all the 33 sample schools (100%) MDM was served daily. Also, in all the 33 sample schools MDM was prepared on the day of school visit by MI.

### 6. QUALITY & QUANTITY OF MEAL

#### Feedback from children on

#### (iii) Quality of meal

Out of 33 sample schools where MDM was served to children, in all the 33 schools (100%) children were satisfied with the quality of meal.

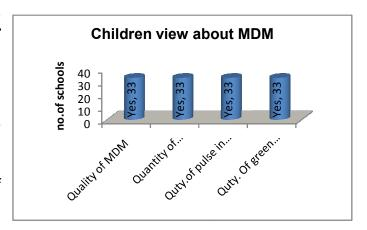


Table 9: Children Satisfied with the quality of meal

	Number	Percentage (%)
Yes	33	100
No	0	0

#### (ii) Quantity of meal

Similarly, out of 33 sample schools where MDM was served to children, in all the 33 sample schools (100%) children were satisfied with the quantity of meal.

Table 10: Children Satisfied with the quantity of meal

	Number	Percentage (%)
Yes	33	100
No	0	0

#### (iii) Quantity of pulses and green leafy vegetables per child

In all the 33 sample schools (100%) children were satisfied with quantity of pulse in MDM. Regarding quantity of leafy vegetables in MDM, in all the 33 sample schools (100%) children were satisfied.

#### (iv) Use of double fortified/ iodized salt

In all the 22 sample schools where MDM was prepared at school level, use of iodizedsalt in MDM was reported.

#### (v) Acceptance of the meal amongst the children

In 29 sample schools (88%) children took MDM happily, whereas in 04 schools (12%) children were not happy with MDM.


### (vi) Method /Standard gadgets/equipment for measuring the quantity of food to be cooked and served.

Availability of weighing machine was reported only in 14 schools (42%), whereas in 19 schools (58%) availability of weighing machine was not reported. Regarding weighing of food grain before MDM preparation was reported only in 14 schools (42%), whereas in 19 schools (58%) the same was not followed.

#### 7. VARIETY OF MENU

#### (i) Has the school displayed its weekly menu, and is it able to adhere to the menu displayed?

Out of 33 sample schools where MDM was monitored by MI, in all the 33 sample schools (100%) MDM menu was displayed. Out of the 33 schools, where weekly menu schools (100%) adhered to the



was displayed, all the 33 sample menu displayed.





Table 8: School displayed its weekly Menu

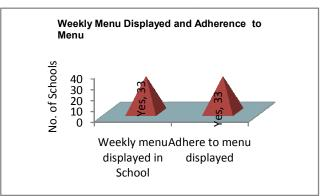
	Number	Percentage (%)
Yes	33	100
No	0	0

#### (iv) Whether menu includes locally available ingredients?

Menu includes locally available ingredients in all the 33 sample schools (100%).

# (iii) Whether menu provides required nutritional and calorific value per child?

MDM menu provides required nutritional and calorific value per child in all the 33 sample schools (100%).



### (iv) Is there variety in the food served or is the same food served daily?

There was variety in the food served for MDM. It included rice and different varieties of pulses. This included Khichdi (with different pulses on different days), Rice, dal and vegetables, Rice, dal and vegetables. The dal is prepared on various days of different tastes i.e. without spices and only with heeng and rai (plain dal). Thus, on every week days the menu is different with different dal and vegetables. But largely the menu is rice based on their traditional tastes.

### (v) Does the daily menu include rice / wheat preparation, dal and vegetables?

Daily menu includes rice, dal and vegetables. Wheat preparation is not included in MDM.

### (vi) If children were not happy. Please give reasons and suggestions to improve.

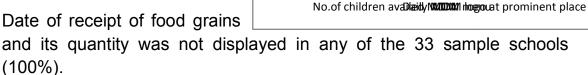
Majority of children were happy with MDM. But they are in opinion of including wheat based food items.

#### 8. Display of Information under RTE Act 2009

(i) Whether information related to MDM displayed?

#### a) Date of receipt of food grains and its quantity

Date of receipt of food grains



no.of schools

40

20

0

Display of information under RTE Act 2009

#### b) Balance quantity of food grains utilized during the month

Balance quantity of food grains utilized during the month was not displayed in any of the 33 sample schools (100%).

#### c) Other ingredients purchased and utilized

Other ingredients purchased and utilized were not displayed in any of the 33 sample schools (100%).

#### d) Number of students availed MDM

Number of students availed MDM was not displayed in any of the 33 sample schools (100%).

#### e) MDM daily menu

MDM daily menu was displayed in all 33 sample schools (100%).

#### (ii) Display of MDM logo at prominent place preferably outside wall of the school

Display of MDM logo at prominent place was reported in 16 schools (48.5%), whereas in 17 schools (51.5%) MDM logo was not displayed.

#### 9. TRENDS

Extent of variation (As per school records vis-à-vis Actual on the day of visit)

S.No.	Details	On the day of visit
i.	Enrollment (2011)	9263
ii	Enrollment (2012)	9240
iii	Enrollment (2013)	9788
iv.	No. of children attending the school on the day of visit	8234
iii.	No. of children availing MDM as per MDM Register (last day)	8153
iv	No. of children availing MDM as per MDM Register (visit day)	8129
V.	No. of children actually availing MDM on the day of visit (last day)	8153
V1	No. of children actually availing MDM on the visit day	8129

As per the above figure 84% of the children attended schools against 2013 enrolment. 98.7% of children availed MDM as per MDM register on the day of visit by MI. Regarding percentage of children actually availed MDM on the visit day was 98.7%.

#### **10. SOCIAL EQUITY**

### (i) Did you observe any gender or caste or community discrimination in cooking or serving or seating arrangements?

In all the 33 schools (100%) where MDM was served to children, no discrimination (gender, caste and community) in cooking or serving or seating arrangements was observed by MI.

Table 7: Gender/Caste/Community discrimination in Cooking/Serving/ Seating arrangements

	Number	Percentage (%)
Yes	0	0
No	33	100

#### 11. Convergence with Other Schemes

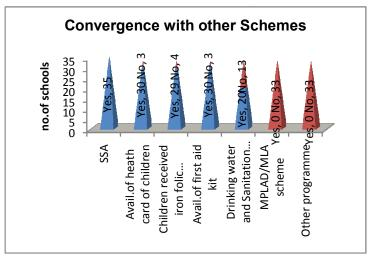
#### (i) SSA

In all the 33 sample schools (100%) MDM had convergence with SSA as some grants of School facilities have been used for the MDM and also SSA helps in providing water and sanitation facilities in the schools.

#### (ii) School Health Programme

#### (a) Is there school Health Card maintained for each child?

School Health Card for each School child was maintained in 30 schools (91%), whereas in 03 schools (9%) the same was not reported.



### (b) What is the frequency of health check-up?

In all the 30 schools (100%) where School Health Card for child was maintained, the frequency of health check-up was yearly.

### (c) Whether children are given micronutrients (Iron, folic acid, vitamin – A dosage) and de-worming medicine periodically?

In 29 schools (88%) children were given micronutrients (Iron, folic acid, vitamin – A dosage) and de-worming medicine in the schools through Medical and Health Department, whereas in 04 schools (12%) children were not given micronutrients (Iron, folic acid, vitamin – A dosage) and





de-worming medicine in the schools through Medical and Health Department.

Table12: Children given micronutrients

	Number	Percentage (%)
Yes	29	88
No	04	12

#### (d) Who administers these medicines and at what frequency?

These medicines were administered by school teachers in the schools with support from health department personnel. Out of 29 schools where children were given micronutrients, the frequency of these medicines was monthly in all the 29 sample schools (100%) for the dosing period.

### (e) Whether height and weight record of the children is being indicated in the school health card?

Out of 30 schools where school health card was maintained in 21 schools (70%) height and weight were mentioned in health card, whereas in 09 schools (30%) height and weight record of the children was not indicated in the school health card.

#### (f) Whether any referral during the period of monitoring?

Referral services had not been provided to children during the period of monitoring.

# (g) Instances of medical emergency during the period of monitoring Instances of medical emergency had not been provided during the period of monitoring.

#### (h) Availability of the first aid medical kit in the schools

Availability of the first aid medical kit was reported in 30 schools (91%), whereas in 03 schools (9%) the first aid medical kit was not reported.

#### (i) Dental and eye check-up included in the screening

Dental and eye check-up were included in the screening in 14 schools (42%), whereas in 19 schools (58%) dental & eye check-up was not included in the screening.

### (j) Distribution of spectacles to children suffering from refractive error

Distribution of spectacles to children suffering from refractive error was reported in 06 sample schools (18%), whereas in 27 sample schools (82%) distribution of spectacles was not reported.

#### (iii)Drinking Water and Sanitation programme

(b) Whether potable water is available for drinking purpose in convergence with Drinking Water and Sanitation programme.

Potable water for drinking purpose was available in 20 schools (61%) in convergence with Drinking Water and Sanitation programme, whereas in 13 schools (39%) potable water for drinking purpose was available under other scheme.

#### (iv) MPLAD/ MLA Scheme

MDM scheme did not receive any support under MPLAD/MLA scheme in any of 33 sample schools (100%).

#### (v) Any other Department/Scheme

MDM scheme did not receive any support from other department/Scheme related to rural and infrastructure development.

#### **12. INFRASTRUCTURE**

#### 1. Kitchen-cum-Store

#### a) Is a pucca kitchen shed-cum-store:





CDECS/MI-First Half Yearly Report (MDM)/ 2013/Mah /Final

#### (i) Constructed and in use

Pucca kitchen-shed cum store had been constructed in 18 sample schools (54. 5%). Out of 18 schools where pucca kitchen-shed cum store had been constructed it was being used in 17 schools (94%).

#### (ii) Constructed but not in use under

In 01 school (6%) pucca kitchen-shed cum store was constructed, but it was not in use.

#### (iii) Under construction

Pucca kitchen shed cum store was under construction in 01 school.

#### (iv) Under which scheme Kitchen-cum-store constructed

Kitchen-cum-store was constructed under SSA civil works.

## b. In case the pucca kitchen shed is not available, where is the food being cooked and where the food grains /other ingredients are being stored?

In the sample schools visited by MI where pucca kitchen shed cum store is not constructed for preparing MDM, food was being cooked either in open, or in classroom.

Regarding storage of food grains, in 13 schools(39%) food grains / other ingredients were being stored in the classroom, in 18 schools (55%) food grains / other ingredients were being stored in the storeroom and in 02 schools (6%) food grains / other ingredients were being stored in others place.

#### d) What is the kind of fuel used?

In 11 schools (50%) firewood is used for MDM preparation, whereas in 11 schools (50%) LPG gas is used for MDM preparation.

e) Whether on any day there was interruption due to non availability of firewood or LPG?

LPG used for MDM preparation

In case of non-availability of LPG, firewood was used for MDM preparation. In the sample schools where firewood was used for MDM preparation, there was no problem in supply of firewood. Hence, preparation of MDM was not affected in the sample schools.

#### 2. Kitchen devices

### i) Whether utensils used for cooking food are adequate? Source of funding for cooking and serving utensils

Utensils used for cooking and serving food were adequate in all the 22 sample schools (100%), where MDM was prepared at school. Sources of funding for cooking and serving utensils were reported either MDM department or school facility grant or community in the sample schools.





### ii) Whether eating plates etc are available in the school? Source of funding for eating plates?

In 22 schools (67%) eating plates for children taking MDM were available in the school, whereas in 11 schools (33%) eating plates for children taking MDM were not available. The source of funding for eating plates was MDM department in 11 schools (33.3%), in 10 schools (30.3%) eating plates were provided by Community and in 12 schools (36.3%) eating plates were provided by others.

#### 3. Availability of Storage bins


### (i) Whether storage bins are available for food grains? Source of their procurement

In 24 schools (73%) storage bins were available for food grains, whereas in 09 schools (27%) storage bins were not available.

#### 4. Toilets in the school

#### (i) Availability of separate toilet for the boys and girls

In 26 schools (79%) separate toilets for the boys and girls were available, whereas in 07 schools (21%) separate toilets for



the boys and girls were not available.

#### (ii) Are toilets usable?

In 25 schools (76%) toilets were usable, whereas in 08 schools (24%) toilets were not usable.

#### 5. Availability of potable water

#### (i) Source of potable water in the school.

In 25 schools (76%) source of drinking water was tap, in 02 schools (6%) source of drinking water was well, in 03 schools (9%) source of drinking water was tube well and in 03 schools (9%) source of drinking water was hand pump.

#### 6. Availability of fire extinguisher

Availability of fire extinguisher was reported in 26 sample schools (79%), whereas in 07 schools (9%) the availability of the same was not reported. Regarding functional status of fire extinguisher, the same was reported in 15 schools (58%) out of 26 schools where the availability of fire extinguisher was reported, whereas in 11 schools (42%) the availability of same was not reported.

#### 7. IT infrastructure available at school level

#### (a) Number of computers available in the school

Computers were available in 20 sample schools (61%), whereas in 13 schools (39%) computers were not available.

#### (b)Availability of internet connection

In 05 schools (25%) internet connection was available out of 20 schools where computers were available, whereas in 15 schools (75%) internet connection was not available.

#### (c )Using any IT enabled services (e-learning)

In all the 05 schools (25%) out of 20 schools where computers were available was using IT enabled services.

#### 13. SAFETY & HYGIENE

#### (i) General Impression of the environment, Safety and hygiene

Out of 33 sample schools where MDM was served to children, MDM impact on safety was reported very good in 04 schools (12%), good in 11 schools (33%) and in 18 schools (55%) the same was reported average. MDM impact on cleanliness (hygiene) was reported very good in 04 schools (12%), good in 11 schools (33%) and in 18 schools (55%) the same was reported average. In 07 schools (21%) MDM impact in maintaining discipline amongst children was found very good in 09 schools (27%) the same was reported good, in 17 schools (52%) the same was reported average.

#### ii. Are children encouraged to wash hands before and after eating?

In 10 schools (30%) children were encouraged to wash hands before taking MDM, whereas in 23 schools (70%) children washed their hands after taking MDM.

### iii. Do the children take meals in an orderly manner?







In 26 schools (79%) children took meals in an orderly manner, whereas in 07 schools (21%) children were not in order while taking MDM.

#### iv. Conservation of water?

Out of 33 schools where MDM was served to children, in 13 schools (39%) children conserved water while washing food plates, while in 20 schools (61%) the same was not followed.

### v. Is the cooking process and storage of fuel safe, not posing any fire hazard?

In all the 22 schools (100%) where MDM was prepared in school, cooking process and storage of fuel safe, not posing any fire hazard.

#### **14. COMMUNITY PARTICIPATION**

### (i) Extent of participation by Parents/ SMCs/ Panchayat /Urban bodies in daily supervision, monitoring, participation

The extent of participation by Parents/SMCs/Panchayat/ in daily supervision, monitoring was satisfactory. In all the 33 sample schools (100%), Gram Panchayat /SMC participated in supervision and monitoring of MDM. The extent of monitoring MDM was daily in 12 schools (36.4%), in 06 schools (18.2%) monitoring MDM was weekly, in 05 schools (15.2%) monitoring MDM was fortnightly and in 10 schools (30.4%) monitoring MDM was monthly.

### (ii) Is any roster being maintained of the community members for supervision of the MDM?

No such roster is being maintained by the community members for supervision of the MDM.

#### (iii) Is any social audit mechanism in the school?

In 25 schools (76%) social audit mechanism was adopted for MDM, whereas in 08 schools (24%) the same was not followed.

#### (iv) Number of meetings of SMC held during the monitoring period

In 05 schools (15%) no SMC meeting was held, in 05 schools (15%) less than 6 SMC meetings were held, in 15 schools (46%) 6 to 11 SMC meetings were held and in 08 schools (24%) 12 SMC meetings were held in last one year.

### (v) In how many of these meetings issues related to MDM were discussed?

Regarding frequency of discussions on MDM in SMC meetings, in 05 schools (16%) no discussion on MDM was held during SMC meeting, in 04 schools (12%) in one SMC meeting discussion on MDM was held. In 08 schools (24%) in two SMC meetings discussion on MDM was held. In 03 schools (9%) in three SMC meetings discussion on MDM was held. In 04 schools (12%) in four SMC meetings discussion on MDM was held. In 01 school (3%) in five SMC meetings discussion on MDM was held. In 02 schools (6%) in six SMC meetings discussion on MDM was held. In 01 school (3%) in seven SMC meetings discussion on MDM was held. In 03 schools (6%) in ten SMC meetings discussion on MDM was held. In 03 schools (9%) in twelve SMC meetings discussion on MDM was held.

#### 15. INSPECTION & SUPERVISION

#### i) Is there any inspection register available at school level?

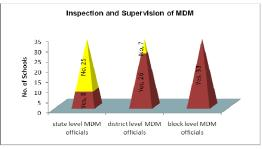
Inspection register was available in 30 schools (91%), whereas in 03 schools (9%) inspection register was not available.

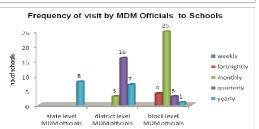
#### (ii)Whether school has received any funds under MME component?

School has not received any funds under MME component in any of 33 sample schools (100%).

(iii) Has the mid day meal programme been inspected by any state/district/block level officers/officials? Frequency of such inspections?

Out of 33 sample schools where MDM was served to children, 08 schools (24%) had been inspected by state level MDM officials, 26 schools (79%) had been





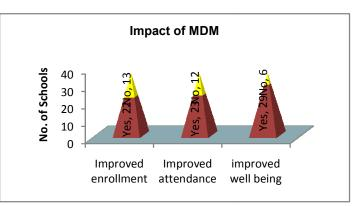
Page 60

inspected by district level MDM officials; whereas all the 33 schools (100%) had been inspected by block level officials. Thus, monitoring by State and district officials was not a regular phenomenon. The frequency of MDM state level officials was yearly in all the 08 schools (100%). The frequency of MDM district level officials inspection was monthly in 03 schools (11.5%), quarterly in 16 schools (61.5%) and yearly in 07 schools (27%). The frequency of MDM block level officials inspection was fortnightly in 04 schools (12%), monthly in 25 schools (76%), quarterly in 03 schools (9%) and yearly in 01 school (3%).

#### **16. IMPACT**

i) Has the mid day meal improved the enrollment, attendance of children in school, general well being (nutritional status) of children? Is there any other incidental benefit due to serving cooked meal in schools?

In 24 schools (78%) teachers /headmasters reported (as per their perception) that MDM improved the enrollment, whereas in 29 schools (88%) teachers reported that MDM improved attendance of children in



schools and in 32 schools (97%) teachers reported that MDM improved general well being (nutritional status) of children.

### (ii) Whether mid day meal has helped in improvement of the social harmony?

In 24 schools (73%) mid day meal has helped in improvement of the social harmony.

#### 17. Grievance Redressal Mechanism

#### (i) Is any grievance mechanism in the district for MDMS?

There is no grievance mechanism in the district for MDMS.

#### (ii)Whether district/block/school having any toll free number?

#### Not Available

1         Z.P. Primary School Wadivahre         PS         1         1           2         K.G.B.V Gohti         1         1         1           3         Z.P. Primary School Kasbepada         PS         1         1           4         Z.P. Upper Primary School Jategaon         UPS         1         1           5         Z.P. Upper Primary School Chinchvad         UPS         1         1           6         Z.P. Upper Primary School Peith No. 2         UPS         1         1           7         KGBV Trambkeshwar         UPS         1         1         1           8         Z.P. Upper Primary School Wool Kopurli Khurd         UPS         1         1         1           10         Z.P. Upper Primary School Harangaon         UPS         1         1         1           11         Z.P. Upper Primary School Wariade         PS         1         1         1           12         Z.P. Primary School Saradwadi         PS         1         1         1           12         Z.P. Primary School Wavi         PS         1         1         1           15         Z.P. Primary School Sanari         1         1         1         1           16		List of Schools	- Distri	ct Na	ashik					
1         Z.P. Primary School Wadivahre         PS         1           2         K.G.B.V Gohti         1         1           3         Z.P. Primary School Kasbepada         PS            4         Z.P. Primary School Jategaon         UPS            5         Z.P. Upper Primary School Chinchvad         UPS            6         Z.P. Upper Primary School Peith No. 2         UPS            7         KGBV Trambkeshwar         UPS             8         Z.P. Upper Primary School Peith No. 2         UPS             9         Z.P. Upper Primary School Kopurli Khurd         UPS              10         Z.P. Upper Primary School Kopurli Khurd         UPS				San	ple Sch	ools				
1         Z.P. Primary School Wadivahre         PS         1           2         K.G.B.V Gohti         1         1           3         Z.P. Primary School Kasbepada         PS            4         Z.P. Primary School Jategaon         UPS            5         Z.P. Upper Primary School Chinchvad         UPS            6         Z.P. Upper Primary School Peith No. 2         UPS            7         KGBV Trambkeshwar         UPS             8         Z.P. Upper Primary School Peith No. 2         UPS             9         Z.P. Upper Primary School Kopurli Khurd         UPS              10         Z.P. Upper Primary School Kopurli Khurd         UPS	SI.No.	School Name	Category of school	urban areas	Special training centres	Civil works sanctioned	NPEGEL Schools	Minimum of 3 CWSN	CALP	KGBV
2         K.G.B.V Gohti         1         1         2.P. Primary School Kasbepada         PS         1         1           4         Z.P. Primary School Harsul         PS         1         1         1           5         Z.P. Upper Primary School Jategaon         UPS         1         1         1           6         Z.P. Upper Primary School Chinchvad         UPS         1         2         2.P. Dipper Primary School Path Individual PS         1         1         1         2.P. Primary School Saradwadi         PS         1         1         1         1         1         1         2.P. Primary School Wadinal PS         1         <	1	Z.P. Primary School Wadivahre	PS							
3	2									1
4         Z.P. Primary School Harsul         PS           5         Z.P. Upper Primary School Jategaon         UPS           6         Z.P. Upper Primary School Chinchvad         UPS           7         KGBV Trambkeshwar         1           8         Z.P. Upper Primary School Peith No. 2         UPS           9         Z.P. Upper Primary School Harangaon         UPS           10         Z.P. Upper Primary School Harangaon         UPS           11         Z.P. Primary School Umarale         PS           12         Z.P. Primary School Umarale         PS           13         Z.P. Primary School Deherwadi (p)         PS           14         Z.P. Primary School Saradwadi         PS           14         Z.P. Primary School Saradwadi         PS           15         Z.P. Primary School Wavi         PS           16         Z.P. School Panchale Sinner         1           17         Z.P. School Konambe Sinner         1           18         Z.P. Primary School Datali         PS           19         Z.P. Primary School Harsule         PS           20         Z.P. Primary School Nanegaon         PS           21         KGBV Alangun         1           22         Z.P. Primar		Z.P. Primary School Kasbepada	PS							
5         Z.P. Upper Primary School Jategaon         UPS         1         1           6         Z.P. Upper Primary School Chinchvad         UPS         1         1           7         KGBV Trambkeshwar         1         1         1           8         Z.P. Upper Primary School Peith No. 2         UPS         1         1           9         Z.P. Upper Primary School Kopurli Khurd         UPS         1         1           10         Z.P. Upper Primary School Harangaon         UPS         1         1           11         Z.P. Primary School Umarale         PS         1         1           12         Z.P. Primary School Umarale         PS         1         1           12         Z.P. Primary School Dehenwadi (p)         PS         1         1           13         Z.P. Drimary School Dehenwadi (p)         PS         1         1         1           14         Z.P. Primary School Waylad         UPS         1         2         2.P. Primary Sch	4		PS							
6         Z.P. Upper Primary School Chinchvad         UPS           7         KGBV Trambkeshwar         1           8         Z.P. Upper Primary School Peith No. 2         UPS           9         Z.P. Upper Primary School Kopurli Khurd         UPS           10         Z.P. Upper Primary School Harangaon         UPS           11         Z.P. Upper Primary School Umarale         PS           12         Z.P. Primary School Deherwadi (p)         PS           13         Z.P. Upper Primary School Waghad         UPS           14         Z.P. Primary School Saradwadi         PS         1           15         Z.P. Primary School Wawi         PS         1           16         Z.P. School Panchale Sinner         1         1           17         Z.P. School Ronambe Sinner         1         1           18         Z.P. Primary School Datali         PS         1           19         Z.P. Primary School Bapur         PS         1           20         Z.P. Primary School Nanegaon         PS         1           21         KGBV Alangun         1         1           22         Z.P. School Ransari         1         1           23         Z.P. Primary School Nanegaon         PS </td <td></td> <td>-</td> <td>UPS</td> <td></td> <td></td> <td></td> <td></td> <td>1</td> <td>1</td> <td></td>		-	UPS					1	1	
7         KGBV Trambkeshwar         UPS         1         1           8         Z.P. Upper Primary School Peith No. 2         UPS         1         1           9         Z.P. Upper Primary School Kopurli Khurd         UPS         1         1           10         Z.P. Upper Primary School Harangaon         UPS         1         1           11         Z.P. Upper Primary School Umarale         PS         1         1           12         Z.P. Primary School Deherwadi (p)         PS         1         1           13         Z.P. Drimary School Deherwadi (p)         PS         1         1           14         Z.P. Primary School Waghad         UPS         1         1           15         Z.P. Primary School Wavi         PS         1         1           16         Z.P. School Panchale Sinner         1         1         1           17         Z.P. School Konambe Sinner         1         1         1           18         Z.P. Primary School Harsule         PS         1         1           20         Z.P. Primary School Shapur         PS         1         1           21         KGBV Alangun         PS         1         1           22 <t< td=""><td></td><td></td><td></td><td></td><td></td><td></td><td></td><td></td><td></td><td></td></t<>										
8         Z.P. Upper Primary School Peith No. 2         UPS         1         1           9         Z.P. Upper Primary School Kopurli Khurd         UPS         1           10         Z.P. Upper Primary School Harangaon         UPS           11         Z.P. Primary School Umarale         PS         1           12         Z.P. Primary School Deherwadi (p)         PS         1           13         Z.P. Upper Primary School Waghad         UPS         1           14         Z.P. Primary School Saradwadi         PS         1           15         Z.P. Primary School Wavi         PS         1           16         Z.P. School Panchale Sinner         1         1           17         Z.P. School Ronambe Sinner         1         1           18         Z.P. Primary School Datali         PS         1           19         Z.P. Primary School Harsule         PS         1           20         Z.P. Primary School Shapur         PS         1           21         KGBV Alangun         1         1           22         Z.P. School Palse         1         1           23         Z.P. Primary School No. 133         UPS         1           24         Z.P. School Sansari		•								1
9         Z.P. Upper Primary School Kopurli Khurd         UPS         1           10         Z.P. Upper Primary School Harangaon         UPS         1           11         Z.P. Primary School Umarale         PS         1           12         Z.P. Primary School Deherwadi (p)         PS         1           13         Z.P. Upper Primary School Waghad         UPS         1           14         Z.P. Primary School Saradwadi         PS         1           15         Z.P. Primary School Wavi         PS         1           16         Z.P. School Panchale Sinner         1         1           17         Z.P School Konambe Sinner         1         1           18         Z.P. Primary School Datali         PS         1           19         Z.P. Primary School Harsule         PS         1           20         Z.P. Primary School Shapur         PS         1           21         KGBV Alangun         PS         1           22         Z.P. School Palse         1         1           23         Z.P. Primary School Nanegaon         PS         1           24         Z.P. School Sansari         1         1           25         Z.P. Primary School No. 133 <t< td=""><td></td><td></td><td>UPS</td><td></td><td></td><td></td><td></td><td>1</td><td>1</td><td></td></t<>			UPS					1	1	
10   Z.P. Upper Primary School Harangaon   UPS			UPS						_	
1									<u> </u>	
12         Z.P. Primary School Deherwadi (p)         PS           13         Z.P. Upper Primary School Waghad         UPS           14         Z.P. Primary School Saradwadi         PS           15         Z.P. Primary School Wavi         PS           16         Z.P. School Panchale Sinner         1           17         Z.P. School Panchale Sinner         1           18         Z.P. Primary School Datali         PS           19         Z.P. Primary School Datali         PS           19         Z.P. Primary School Harsule         PS           20         Z.P. Primary School Harsule         PS           21         KGBV Alangun         1           22         Z.P. School Palse         1           23         Z.P. Primary School Nanegaon         PS           24         Z.P. School Sansari         1           25         Z.P. School Phulenagar         PS           26         M.N.P Upper Primary School No. 133         UPS           27         M.N.P Upper Primary School No. 125         UPS           28         M.N.P Upper Primary School No. 45         UPS           29         M.N.P Upper Primary School No. 55         UPS           30         M.N.P Upper Primary School No.			PS					1		
13         Z.P. Upper Primary School Waghad         UPS         1           14         Z.P. Primary School Saradwadi         PS         1           15         Z.P. Primary School Wavi         PS         1           16         Z.P. School Panchale Sinner         1         1           17         Z.P. School Konambe Sinner         1         1           18         Z.P. Primary School Datali         PS         1           19         Z.P. Primary School Harsule         PS         1           20         Z.P. Primary School Harsule         PS         1           20         Z.P. Primary School Shapur         PS         1           21         KGBV Alangun         1         1           21         KGBV Alangun         1         1           22         Z.P. School Palse         1         1           23         Z.P. Primary School Nanegaon         PS         1           24         Z.P. School Palse         1         1           25         Z.P. Primary School Nanegaon         PS         1           26         M.N.P Upper Primary School No. 133         UPS         1           27         M.N.P Upper Primary School No. 45         UPS         1			PS					1		
14         Z.P. Primary School Saradwadi         PS         1           15         Z.P. Primary School Wavi         PS         1           16         Z.P. School Panchale Sinner         1         1           17         Z.P. School Konambe Sinner         1         1           18         Z.P. Primary School Datali         PS         1           19         Z.P. Primary School Harsule         PS         1           20         Z.P. Primary School Harsule         PS         1           21         KGBV Alangun         PS         1           21         KGBV Alangun         1         1           22         Z.P. School Palse         1         1           23         Z.P. School Nanegaon         PS         1           24         Z.P. School Sansari         1         1           25         Z.P. Primary School No. 133         UPS         1           26         M.N.P. Upper Primary School No. 125         UPS         1           27         M.N.P. Upper Primary School No. 45         UPS         1           29         M.N.P. Upper Primary School No. 55         UPS         1           30         M.N.P. Upper Primary School No. 13         UPS <td< td=""><td></td><td></td><td>UPS</td><td></td><td></td><td></td><td></td><td></td><td></td><td></td></td<>			UPS							
15         Z.P. Primary School Wavi         PS         1           16         Z.P. School Panchale Sinner         1           17         Z.P. School Panchale Sinner         1           18         Z.P. Primary School Datali         PS         1           19         Z.P. Primary School Harsule         PS         1           20         Z.P. Primary School Shapur         PS         1           21         KGBV Alangun         1         1           21         KGBV Alangun         1         1           22         Z.P. School Palse         1         1           23         Z.P. Primary School Nanegaon         PS         1           24         Z.P. School Sansari         1         1           25         Z.P. Primary School No. 133         UPS         1           26         M.N.P Upper Primary School No. 125         UPS         1           27         M.N.P Upper Primary Boys School No. 45         UPS         1           28         M.N.P Upper Primary Boys School No. 65         UPS         1           30         M.N.P Upper Primary School No. 73         UPS         1           31         M.N.P Upper Primary School No. 14         UPS         1		•				1				
16         Z.P. School Panchale Sinner         1           17         Z.P School Konambe Sinner         1           18         Z.P. Primary School Datali         PS           19         Z.P. Primary School Harsule         PS           20         Z.P. Primary School Shapur         PS           21         KGBV Alangun         1           22         Z.P. School Palse         1           23         Z.P. Primary School Nanegaon         PS           24         Z.P. School Sansari         1           25         Z.P. Primary School No. 133         UPS           26         M.N.P Upper Primary School No. 125         UPS           27         M.N.P Upper Primary School No. 125         UPS           28         M.N.P Upper Primary Boys School No. 45         UPS           29         M.N.P Upper Primary School No. 55         UPS           30         M.N.P Upper Primary School No. 55         UPS           31         M.N.P Upper Primary School No. 13         UPS           32         M.N.P Upper Primary School No. 14         UPS           33         M.N.P Upper Primary School No. 47         UPS           34         M.N.P Upper Primary School No. 47         UPS           35         <		•								
17         Z.P School Konambe Sinner         1         1           18         Z.P. Primary School Datali         PS         1           19         Z.P. Primary School Harsule         PS         1           20         Z.P. Primary School Shapur         PS         1           21         KGBV Alangun         1         1           22         Z.P. School Palse         1         1           23         Z.P. Primary School Nanegaon         PS         1           24         Z.P. School Sansari         1         1           25         Z.P. Primary School Phulenagar         PS         2           26         M.N.P Upper Primary School No. 133         UPS         1           27         M.N.P Upper Primary School No. 125         UPS         1           28         M.N.P Upper Primary Girls School No. 45         UPS         1           29         M.N.P Upper Primary School No. 55         UPS         1           30         M.N.P Upper Primary Girls School No. 73         UPS         1           31         M.N.P Upper Primary School No. 14         UPS         1           33         M.N.P Upper Primary School No. 47         UPS         1           34         M.N.P Upp		*			1					
18         Z.P. Primary School Datali         PS         1           19         Z.P. Primary School Harsule         PS         1           20         Z.P. Primary School Shapur         PS         1           21         KGBV Alangun         1         1           22         Z.P. School Palse         1         1           23         Z.P. Primary School Nanegaon         PS         1           24         Z.P. School Sansari         1         1           25         Z.P. Primary School Phulenagar         PS         1           26         M.N.P Upper Primary School No. 133         UPS         1           27         M.N.P Upper Primary School No. 125         UPS         1           28         M.N.P Upper Primary School No. 125         UPS         1           29         M.N.P Upper Primary Boys School No. 45         UPS         1           30         M.N.P Upper Primary School No. 55         UPS         1           31         M.N.P Upper Primary School No. 13         UPS         1           32         M.N.P Upper Primary School No. 14         UPS         1           33         M.N.P Upper Primary School Valia Vikas         PS         1           34         M										
19         Z.P. Primary School Harsule         PS         1           20         Z.P. Primary School Shapur         PS         1           21         KGBV Alangun         1         1           22         Z.P. School Palse         1         1           23         Z.P. Primary School Nanegaon         PS         1           24         Z.P. School Sansari         1         1           25         Z.P. Primary School Phulenagar         PS         1           26         M.N.P Upper Primary School No. 133         UPS         1           27         M.N.P Upper Primary School No. 125         UPS         1           28         M.N.P Upper Primary Girls School No. 45         UPS         1           29         M.N.P Upper Primary School No. 55         UPS         1           30         M.N.P Upper Primary School No. 13         UPS         1           31         M.N.P Upper Primary School No. 13         UPS         1           32         M.N.P Upper Primary School No. 14         UPS         1           33         M.N.P Upper Primary School Va. 47         UPS         1           34         M.N.P Upper Primary School Vanita Vikas         PS         1           35			PS			1				
20         Z.P. Primary School Shapur         PS         1           21         KGBV Alangun         1           22         Z.P. School Palse         1           23         Z.P. Primary School Nanegaon         PS           24         Z.P. School Sansari         1           25         Z.P. Primary School Phulenagar         PS           26         M.N.P Upper Primary School No. 133         UPS           27         M.N.P Upper Primary School No. 125         UPS           28         M.N.P Upper Primary Girls School No. 45         UPS           29         M.N.P Upper Primary Boys School No. 65         UPS           30         M.N.P Upper Primary School No. 55         UPS           31         M.N.P Upper Primary School No. 73         UPS           32         M.N.P Upper Primary School No. 13         UPS           33         M.N.P Upper Primary School No. 47         UPS           34         M.N.P Upper Primary School Vadali Boys         PS           35         M.N.P Primary School Vadali Girls         PS           36         Z.P. Primary School Vadali Girls         PS           37         Z.P. Primary School Daregaon         UPS           38         Z.P. Primary School Mangrul         UPS <td></td> <td>· ·</td> <td></td> <td></td> <td></td> <td>† ·</td> <td></td> <td></td> <td></td> <td></td>		· ·				† ·				
21       KGBV Alangun       1         22       Z.P. School Palse       1         23       Z.P. Primary School Nanegaon       PS         24       Z.P. School Sansari       1         25       Z.P. Primary School Phulenagar       PS         26       M.N.P Upper Primary School No. 133       UPS         27       M.N.P Upper Primary School No. 125       UPS         28       M.N.P Upper Primary School No. 45       UPS         29       M.N.P Upper Primary Boys School No. 65       UPS         30       M.N.P Upper Primary School No. 55       UPS         31       M.N.P Upper Primary School No. 73       UPS         32       M.N.P Upper Primary School No. 13       UPS         33       M.N.P Upper Primary School No. 47       UPS         34       M.N.P Upper Primary School No. 47       UPS         35       M.N.P Primary School Vadali Boys       PS         36       Z.P. Primary School Vadali Girls       PS         37       Z.P. Primary School Daregaon       UPS         39       Z.P. Primary School Daregaon       UPS         40       Z.P. Primary School Dugaon       PS						1				
22       Z.P. School Palse       1         23       Z.P. Primary School Nanegaon       PS         24       Z.P. School Sansari       1         25       Z.P. Primary School Phulenagar       PS         26       M.N.P Upper Primary School No. 133       UPS         27       M.N.P Upper Primary School No. 125       UPS         28       M.N.P Upper Primary Girls School No. 45       UPS         29       M.N.P Upper Primary Boys School No. 65       UPS         30       M.N.P Upper Primary School No. 55       UPS         31       M.N.P Upper Primary Girls School No. 73       UPS         32       M.N.P Upper Primary School No. 13       UPS         33       M.N.P Upper Primary School No. 14       UPS         34       M.N.P Upper Primary School No. 47       UPS         35       M.N.P Primary School Vadali Boys       PS         36       Z.P. Primary School Vadali Girls       PS         37       Z.P. Primary School Daregaon       UPS         39       Z.P. Primary School Daregaon       UPS         40       Z.P. Primary School Dugaon       PS			1 -			<u> </u>				1
23         Z.P. Primary School Nanegaon         PS         1           24         Z.P. School Sansari         1         1           25         Z.P. Primary School Phulenagar         PS         2           26         M.N.P Upper Primary School No. 133         UPS         1           27         M.N.P Upper Primary School No. 125         UPS         1           28         M.N.P Upper Primary Girls School No. 45         UPS         1           29         M.N.P Upper Primary Boys School No. 65         UPS         1           30         M.N.P Upper Primary School No. 55         UPS         1           31         M.N.P Upper Primary Girls School No. 73         UPS         1           32         M.N.P Upper Primary School No. 13         UPS         1           33         M.N.P Upper Primary School No. 47         UPS         1           34         M.N.P Upper Primary School Vanita Vikas         PS         1           35         M.N.P Primary School Vadali Boys         PS         1           36         Z.P. Primary School Vadali Girls         PS         1           37         Z.P. Upper Primary School Daregaon         UPS         1           39         Z.P. Primary School Dugaon         PS					1					Ė
24       Z.P. School Sansari       1         25       Z.P. Primary School Phulenagar       PS         26       M.N.P Upper Primary School No. 133       UPS         27       M.N.P Upper Primary School No. 125       UPS         28       M.N.P Upper Primary Girls School No. 45       UPS         29       M.N.P Upper Primary Boys School No. 65       UPS         30       M.N.P Upper Primary School No. 55       UPS         31       M.N.P Upper Primary Girls School No. 73       UPS         32       M.N.P Upper Primary School No. 13       UPS         33       M.N.P Upper Primary School No. 14       UPS         34       M.N.P Upper Primary School No. 47       UPS         35       M.N.P Primary School Vanita Vikas       PS         36       Z.P. Primary School Vadali Boys       PS         37       Z.P. Primary School Vadali Girls       PS         38       Z.P. Upper Primary School Daregaon       UPS         40       Z.P. Primary School Dugaon       PS			PS							
25         Z.P. Primary School Phulenagar         PS           26         M.N.P Upper Primary School No. 133         UPS         1           27         M.N.P Upper Primary School No. 125         UPS         1           28         M.N.P Upper Primary Girls School No. 45         UPS         1           29         M.N.P Upper Primary Boys School No. 65         UPS         1           30         M.N.P Upper Primary School No. 55         UPS         1           31         M.N.P Upper Primary Girls School No. 73         UPS         1           32         M.N.P Upper Primary School No. 13         UPS         1           33         M.N.P Upper Primary School No. 14         UPS         1           34         M.N.P Upper Primary School No. 47         UPS         1           35         M.N.P Primary School Vadali Boys         PS         1           36         Z.P. Primary School Vadali Girls         PS         1           37         Z.P. Primary School Vadali Girls         PS         1           38         Z.P. Upper Primary School Daregaon         UPS         1           40         Z.P. Primary School Dugaon         PS         1		<u> </u>	1.0		1					
26       M.N.P Upper Primary School No. 133       UPS       1         27       M.N.P Upper Primary School No. 125       UPS       1         28       M.N.P Upper Primary Girls School No. 45       UPS       1         29       M.N.P Upper Primary Boys School No. 65       UPS       1         30       M.N.P Upper Primary School No. 55       UPS       1         31       M.N.P Upper Primary Girls School No. 73       UPS       1         32       M.N.P Upper Primary School No. 13       UPS       1         33       M.N.P Upper Primary School No. 14       UPS       1         34       M.N.P Upper Primary School No. 47       UPS       1         35       M.N.P Primary School Vadali Boys       PS       1         36       Z.P. Primary School Vadali Girls       PS       1         37       Z.P. Primary School Vadali Girls       PS       1         38       Z.P. Upper Primary School Daregaon       UPS       1         40       Z.P. Primary School Dugaon       PS       1			PS							
27       M.N.P Upper Primary School No. 125       UPS       1         28       M.N.P Upper Primary Girls School No. 45       UPS       1         29       M.N.P Upper Primary Boys School No. 65       UPS       1         30       M.N.P Upper Primary School No. 55       UPS       1         31       M.N.P Upper Primary Girls School No. 73       UPS       1         32       M.N.P Upper Primary School No. 13       UPS       1         33       M.N.P Upper Primary School No. 14       UPS       1         34       M.N.P Upper Primary School No. 47       UPS       1         35       M.N.P Primary School Vanita Vikas       PS       1         36       Z.P. Primary School Vadali Boys       PS       1         37       Z.P. Primary School Vadali Girls       PS       1         38       Z.P. Upper Primary School Daregaon       UPS       1         39       Z.P Primary School Mangrul       UPS       1         40       Z.P. Primary School Dugaon       PS       1				1						
28         M.N.P Upper Primary Girls School No. 45         UPS         1           29         M.N.P Upper Primary Boys School No. 65         UPS         1           30         M.N.P Upper Primary School No. 55         UPS         1           31         M.N.P Upper Primary Girls School No. 73         UPS         1           32         M.N.P Upper Primary School No. 13         UPS         1           33         M.N.P Upper Primary School No. 14         UPS         1           34         M.N.P Upper Primary School No. 47         UPS         1           35         M.N.P Primary School Vanita Vikas         PS         1           36         Z.P. Primary School Vadali Boys         PS         1           37         Z.P. Primary School Vadali Girls         PS         1           38         Z.P. Upper Primary School Daregaon         UPS         1           39         Z.P Primary School Mangrul         UPS         1           40         Z.P. Primary School Dugaon         PS         1										
29       M.N.P Upper Primary Boys School No. 65       UPS       1         30       M.N.P Upper Primary School No. 55       UPS       1         31       M.N.P Upper Primary Girls School No. 73       UPS       1         32       M.N.P Upper Primary School No. 13       UPS       1         33       M.N.P Upper Primary School No. 14       UPS       1         34       M.N.P Upper Primary School No. 47       UPS       1         35       M.N.P Primary School Vanita Vikas       PS       1         36       Z.P. Primary School Vadali Boys       PS       1         37       Z.P. Primary School Vadali Girls       PS       1         38       Z.P. Upper Primary School Daregaon       UPS       1         39       Z.P Primary School Mangrul       UPS       1         40       Z.P. Primary School Dugaon       PS       1										
30 M.N.P Upper Primary School No. 55 UPS 1 31 M.N.P Upper Primary Girls School No. 73 UPS 1 32 M.N.P Upper Primary School No. 13 UPS 1 33 M.N.P Upper Primary School No. 14 UPS 1 34 M.N.P Upper Primary School No. 47 UPS 1 35 M.N.P Upper Primary School No. 47 UPS 1 36 Z.P. Primary School Vadali Boys PS 1 37 Z.P. Primary School Vadali Girls PS 1 38 Z.P. Upper Primary School Daregaon UPS 1 39 Z.P Primary School Mangrul UPS 1 40 Z.P. Primary School Dugaon PS 1										
31       M.N.P Upper Primary Girls School No. 73       UPS       1         32       M.N.P Upper Primary School No. 13       UPS       1         33       M.N.P Upper Primary School No. 14       UPS       1         34       M.N.P Upper Primary School No. 47       UPS       1         35       M.N.P Primary School Vanita Vikas       PS       1         36       Z.P. Primary School Vadali Boys       PS       1         37       Z.P. Primary School Vadali Girls       PS       1         38       Z.P. Upper Primary School Daregaon       UPS       1         39       Z.P. Primary School Mangrul       UPS       1         40       Z.P. Primary School Dugaon       PS       1		, , ,		1						+
32       M.N.P Upper Primary School No. 13       UPS 1         33       M.N.P Upper Primary School No. 14       UPS 1         34       M.N.P Upper Primary School No. 47       UPS 1         35       M.N.P Primary School Vanita Vikas       PS 1         36       Z.P. Primary School Vadali Boys       PS 1         37       Z.P. Primary School Vadali Girls       PS 1         38       Z.P. Upper Primary School Daregaon       UPS 1         39       Z.P Primary School Mangrul       UPS 1         40       Z.P. Primary School Dugaon       PS 1				1						
33         M.N.P Upper Primary School No. 14         UPS 1            34         M.N.P Upper Primary School No. 47         UPS 1            35         M.N.P Primary School Vanita Vikas         PS 1            36         Z.P. Primary School Vadali Boys         PS 1            37         Z.P. Primary School Vadali Girls         PS 1            38         Z.P. Upper Primary School Daregaon         UPS 1            39         Z.P Primary School Mangrul         UPS 1            40         Z.P. Primary School Dugaon         PS 1				<u> </u>						+
34       M.N.P Upper Primary School No. 47       UPS 1         35       M.N.P Primary School Vanita Vikas       PS 1         36       Z.P. Primary School Vadali Boys       PS 1         37       Z.P. Primary School Vadali Girls       PS 1         38       Z.P. Upper Primary School Daregaon       UPS 1         39       Z.P Primary School Mangrul       UPS 1         40       Z.P. Primary School Dugaon       PS 1				<b>†</b>						+
35       M.N.P Primary School Vanita Vikas       PS       1         36       Z.P. Primary School Vadali Boys       PS       1         37       Z.P. Primary School Vadali Girls       PS       1         38       Z.P. Upper Primary School Daregaon       UPS       1         39       Z.P Primary School Mangrul       UPS       1         40       Z.P. Primary School Dugaon       PS       1				<del>                                     </del>			+			+
36         Z.P. Primary School Vadali Boys         PS         1           37         Z.P. Primary School Vadali Girls         PS         1           38         Z.P. Upper Primary School Daregaon         UPS         1           39         Z.P Primary School Mangrul         UPS         1           40         Z.P. Primary School Dugaon         PS         0		······································		-			+			+
37         Z.P. Primary School Vadali Girls         PS         1           38         Z.P. Upper Primary School Daregaon         UPS         1           39         Z.P Primary School Mangrul         UPS         1           40         Z.P. Primary School Dugaon         PS         -		The state of the s			1	+			<del>                                     </del>	
38         Z.P. Upper Primary School Daregaon         UPS         1           39         Z.P Primary School Mangrul         UPS         1           40         Z.P. Primary School Dugaon         PS				<u> </u>		+ '	+	1		†
39 Z.P Primary School Mangrul UPS 1 40 Z.P. Primary School Dugaon PS		•						<u> </u>	1	1
40 Z.P. Primary School Dugaon PS		, , ,							-	1
									<u> </u>	1
	-TU	Total	1 3	10	4	5	0	5	5	3

# FIRST HALF YEARLY MONITORING REPORT OF CENTRE FOR DEVELOPMENT COMMUNICATION AND STUDIES (CDECS) ON MDM FOR THE STATE OF MAHARASHTRA FOR THE PERIOD OF 1<sup>st</sup> April, 2013 to 30<sup>th</sup> September, 2013

#### FOR MUMBAI DISTRICT

Name of the Monitoring Institution  Period of the report	CENTRE FOR DEVELOPMENT COMMUNICATION AND STUDIES (CDECS) 1st April, 2013 to 30th September, 2013
Name of the District	Mumbai
Date of visit to the Districts/EGS/Schools	4 <sup>th</sup> September, 2013 to 11 <sup>th</sup> October, 2013

### 1. REGULARITY IN DELIVERING FOOD GRAINS TO SCHOOL LEVEL

(i) Is school receiving food grain regularly? If there is delay in delivering food grains, what is the extent of delay and reasons for the same?

In all the 35 sample schools where MDM was monitored by MI, MDM was supplied by SHG/NGO. Thus, food grains were directly supplied to the SHG/NGO.

(ii) Is Buffer stock of onemonth's requirement is maintained?

Not Applicable

(iii) Is the food grains delivered at the school?

Not Applicable



#### (xii) Quality of Food grains

Not Applicable

(V) Whether food grains is released to school after adjusting the unspent balance of the previous month?

Not Applicable

#### 2. Timely release of funds

In all the 35 sample schools where MDM was monitored by MI, MDM was supplied by SHG/NGO. Hence, funds were directly released to SHG/NGO.

### 3. REGULARITY IN DELIVERING COOKING COST TO SCHOOL LEVEL

(iii) Is school receiving cooking cost in advance regularly? If there is delay in delivering cooking cost what is the extent of delay and reasons for it?

In all the 35 sample schools where MDM was monitored by MI, MDM was supplied by SHG/NGO. Thus, cooking cost was directly supplied to the SHG/NGO.

(ii)In case of delay, how schools manage to ensure that there is no disruption in the feeding programme?

Not Applicable

#### 4. STATUS OF COOKS

Who cooks and serves the meal? (Cook/helper appointed by the Department or Self Help Group, or NGO or Contractor)

In all the 35 sample schools where MDM was monitored by MI, MDM was



supplied by SHG/NGO. In 24 schools (69%) MDM was supplied by Bachat Ghat, whereas in 11 schools MDM was supplied by Iskon Food relief foundation.

(ii) Is the number of cooks and helpers adequate to meet the requirement of the school?

Not Applicable

(iii) What is remuneration paid to cooks/helpers?

Not Applicable

(iv) Are the remuneration paid to cooks/helpers regularly?

Not Applicable

(v) Social Composition of cooks /helpers? (SC/ST/OBE/Minority)

Not Applicable

(xiii) Availability of training module for cook-cum-helpers and training to them?

Not Applicable

(xiv) Cook-cum-helpers were engaged to serve the meal to the children in case the meal is prepared and transported by





#### Centralized kitchen/NGO

In 18 schools (51%) helpers were engaged to serve the meal to the children as the meal was prepared and supplied by SHG/NGO, whereas in 17 schools (49%) either teacher or students used to serve the meal.

#### (xv) Health check-up of cook-cum-helpers

Not Applicable

#### 5. REGULARITY IN SERVING MEAL

Whether the school is serving hot cooked meal daily? If there was interruption, what was the extent and reasons for the same?

Serving hot cooked meal in the schools is the key purpose of the whole MDM programme. Out of 35 sample schools visited by MI for MDM, in all the 35 sample schools (100%) MDM was served daily. But the served MDM to the children in all the sample schools was not hot as it was supplied by NGO/SHG. The MDM supplied by NGO/SHG in all the 35 sample schools was



prepared in early morning and used by the children in the afternoon. When children ate MDM it became cold and tasteless.

### 6. QUALITY & QUANTITY OF MEAL

#### Feedback from children on

#### (v) Quality of meal

Out of 35 sample schools MDM was served to children, in 29 schools (83%) children were satisfied with the quality of meal, whereas in 06 schools (17%) the children were not satisfied with the quality of meal.

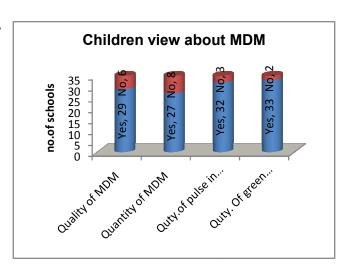


Table 9: Children Satisfied with the quality of meal

	Number	Percentage (%)
Yes	29	83
No	06	17

#### (ii) Quantity of meal

Similarly, out of 35 sample schools where MDM was served to children, in 27 schools (77%) children were satisfied with the quantity of meal, whereas in 08 schools (23%) the children were not satisfied with the quantity of meal.

Table 10: Children Satisfied with the quantity of meal

	Number	Percentage (%)
Yes	27	77
No	08	23





#### (iii) Quantity of pulses and green leafy vegetables per child

In 32 schools (91%) children were satisfied with quantity of pulse in MDM, whereas in 03 schools (9%) children were not satisfied with quantity of pulse in MDM. Regarding quantity of leafy vegetables in MDM, in 33 schools (94%) children were satisfied, whereas in 02 schools (6%) children were not satisfied with the quantity of leafy vegetables in MDM.





#### (iv) Use of double fortified/ lodized salt

In all the 35 sample schools MDM was supplied by SHG/NGO. Thus, it was not possible to observe use of iodizedsalt in MDM by MI. It was seen in the Kitchen of SHG/centralized kitchen that iodized salt was used in cooking.

#### (v) Acceptance of the meal amongst the children

In 29 schools (83%) children took MDM happily, whereas in 06 schools (17%) children were not happy with MDM.

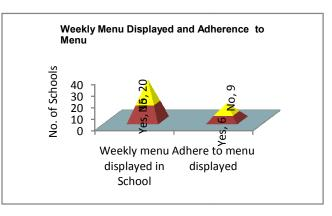
### (vi) Method /Standard gadgets/equipment for measuring the quantity of food to be cooked and served.

Measuring/ weighing gadgets were not available in the sample schools as the cooked meal was served. Also, the schools do not have any measuring gadgets to measure the quantity of food served by the central kitchen/ SHGs.

#### 7. VARIETY OF MENU

### (a) Has the school displayed its weekly menu, and is it able to adhere to the menu displayed?

Out of 35 sample schools where MDM was served to children, only 15 sample schools (43%) displayed their weekly menu, whereas 20 schools (57%) did not display their weekly menu. Out of the total schools (15), where weekly menu was displayed, 06 schools (40%) adhered to the menu displayed,



whereas 09 schools (60%) did not adhere to the menu displayed. The reason being the school has to serve whatever meal they received from centralized kitchen/ SHGs.

Table 8: School displayed its weekly Menu

	Number	Percentage (%)
Yes	15	43
No	20	57

#### (b) Whether menu includes locally available ingredients?

Menu includes locally available ingredients in all the 35 sample schools.

### (c)Whether menu provides required nutritional and calorific value per child?

MDM menu provided required nutritional and calorific value per child in all the 35 sample schools.

### (d) Is there variety in the food served or is the same food served daily?

There were varieties in the food served for MDM. It included rice and different varieties of pulses. This included Khichdi (with different pulses on different days), Rice, dal and vegetables, Rice, dal and vegetables. The dal is prepared on various days of different tastes i.e. without spices and only with heeng and rai (plain dal). Thus, on every week day the menu is different with different dal and vegetables. But largely the menu is rice based on their traditional tastes.

### (e) Does the daily menu include rice / wheat preparation, dal and vegetables?

Daily menu included rice, dal and vegetables. Wheat preparation was not included in MDM.

### (f) If children were not happy. Please give reasons and suggestions to improve.

In the sample schools where MDM was supplied by Iskon food relief foundation the quality of MDM was good, whereas in the sample schools where MDM was supplied by SHG/Bachat Ghat, children complained about its quality. According to them the MDM was tasteless. Hence, Children brought tiffin with them. They used to take their home cooked food and after that they used to take MDM supplied by Bachat ghat. If taste of MDM was not good they used to throw it. Also, the quantity of MDM supplied to schools as per number of children was less than the number of children attended school.

#### 8. Display of Information under RTE Act 2009

- (i) Whether information related to MDM displayed
- a) Date of receipt of food grains and its quantity

Not Applicable

b) Balance quantity of food grains utilized during the month

Not Applicable

#### c) Other ingredients purchased and utilized

Not Applicable

#### d) Number of students availed MDM

Only in 05 schools (14%) number of children availed MDM was displayed, whereas in 30 schools (86%) number of children availed MDM was not displayed.

#### e) MDM daily menu

Only in 11 schools (31%) MDM daily menu was displayed, whereas in 24 schools (69%) MDM daily menu was not displayed.

### (ii) Display of MDM logo at prominent place preferably outside wall of the school

Display of MDM logo at prominent place was reported in 07 schools (20%), whereas in 28 schools (80%) MDM logo was not displayed.

#### 9. TRENDS

### Extent of variation (As per school records vis-à-vis Actual on the day of visit)

No.	Details	On the day of visit
i.	Enrollment (2011)	7491
ii	Enrollment (2012)	7297
iii	Enrollment (2013)	6588
iv.	No. of children attending the	5033
	school on the day of visit	
iii.	No. of children availing MDM as per	4853
	MDM Register (last day)	
iv	No. of children availing MDM as per	4655
	MDM Register (visit day)	
٧.	No. of children actually availing	4828
	MDM on the day of visit (last day)	

V1	No.	of	children	actually	availing	4627
	MDN	l or	the visit	day		

As per the above figure 76% of the children attended schools against 2013 enrolment. 73% of children availed MDM as per MDM register on the last day and 71% of children availed MDM as per MDM register on the day of visit by MI. Regarding percentage of children actually availed MDM on the last day and the visit day was 73% and 70% respectively.

#### **10. SOCIAL EQUITY**

### (i) Did you observe any gender or caste or community discrimination in cooking or serving or seating arrangements?

In all the 35 schools (100%) where MDM was served to children, no discrimination (gender, caste and community) in cooking or serving or seating arrangements has been observed by MI.

Table 7: Gender/Caste/Community discrimination in Cooking/Serving/ Seating arrangements

	Number	Percentage (%)
Yes	0	0
No	35	100

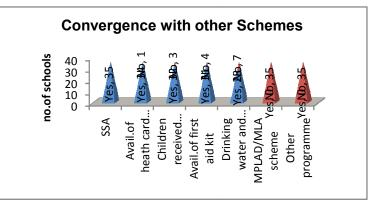
#### 11. Convergence with Other Schemes

#### (i) SSA

In all the 35 schools MDM had convergence with SSA.

#### (ii) School Health Programme

School health cards of children were available in 34 schools (97%), whereas in 01 school (3%) school health cards of children were not available.



### (a) Is there school Health Card maintained for each child?

School Health Card for each School child was maintained in 34 schools (97%), whereas in 01 school (3%) the same was not reported.

#### (b) What is the frequency of health check-up?

In all the 34 schools (100%) where School Health Card for child was maintained, the frequency of health check-up was yearly.

### (c) Whether children are given micronutrients (Iron, folic acid, vitamin – A dosage) and de-worming medicine periodically?

In 32 schools (91%) children were given micronutrients (Iron, folic acid, vitamin – A dosage) and de-worming medicine in the schools through Medical and Health Department, whereas in 03 schools (9%) children were not given micronutrients (Iron, folic acid, vitamin – A dosage) and de-worming medicine in the schools through Medical and Health Department.

Table12: Children given micronutrients

	Number	Percentage (%)
Yes	32	91
No	03	9

#### (d) Who administers these medicines and at what frequency?

These medicines were administered by school teachers in the schools with support from health department. Out of 32 schools where children were given micronutrients, the frequency of these medicines was monthly in all the 32 sample schools (100%).

### (e) Whether height and weight record of the children is being indicated in the school health card?

In 28 schools (80%) height and weight record of the children was being indicated in the school health card, whereas in 07 schools (20%) the same was not reported.

### (f) Whether any referral during the period of monitoring?

Referral services had not been provided to children during the period of monitoring.

### (g) Instances of medical emergency during the period of monitoring.

Instances of medical emergency had



not been provided during the period of monitoring.

#### (h)Availability of the first aid medical kit in the schools

Availability of the first aid medical kit was reported in 31 schools (89%), whereas in 04 schools (11%) the first aid medical kit was not reported.

#### (i) Dental and eye check-up included in the screening

Dental and eye check-up was included in the screening in 20 schools (57%), whereas in 15 schools (43%) dental and eye check-up was not included in the screening.

### (j) Distribution of spectacles to children suffering from refractive error

Distribution of spectacles to children suffering from refractive error was reported in 13 sample schools (37%), whereas in 22 sample schools (63%) distribution of spectacles was not reported.

#### (iii)Drinking Water and Sanitation programme

(c) Whether potable water is available for drinking purpose in convergence with Drinking Water and Sanitation programme?

Potable water for drinking purpose was available in 28 schools (80%) in convergence with Drinking Water and Sanitation programme, whereas in 07 schools potable water for drinking purpose was available under other scheme.

#### (iv)MPLAD/ MLA Scheme

MDM scheme did not receive any support under MPLAD/MLA scheme in any of 35 sample schools (100%).

#### (v) Any other Department/Scheme

MDM scheme did not receive any support from other department/Scheme.

#### **12. INFRASTRUCTURE**

- 1. Kitchen-cum-Store
- a) Is a pucca kitchen shed-cum-store:
- (i) Constructed and in use
- (ii) Constructed but not in use under
- (iii) Under construction
- (iv) Sanctioned, but construction not started
- (v) Not sanctioned
- (vi) Under which scheme Kitchen-cum-store constructed

Not Applicable

b) In case the pucca kitchen shed is not available, where is the food being cooked and where the food grains /other ingredients are being stored?

Not Applicable

c) What is the kind of fuel used?

Not Applicable

d) Whether on any day there was interruption due to non availability of firewood or LPG?

Not Applicable

- 2. Kitchen devices
- i) Whether utensils used for cooking food are adequate? Source of funding for cooking and serving utensils

Not Applicable

ii) Whether eating plates etc.

Children with their

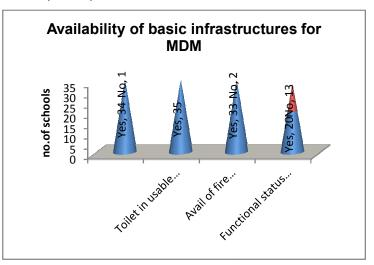
are available in the school? Source of funding for eating plates?

In all the 35 schools (100%) eating plates/ tiffins for children taking MDM were available in the schools. The source of funding for eating plates was Bombay Municipal Corporation (BMC).

### 3. Availability of Storage bins

(i) Whether storage bins are available for food grains? Source of their procurement

Not Applicable



#### 4. Toilets in the school

#### (i) Availability of separate toilet for the boys and girls

In 34 schools (97%) separate toilets for the boys and girls were available, whereas in 01 school (3%) separate toilets for the boys and girls were not available.

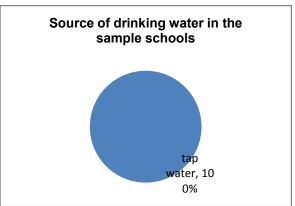
#### (ii) Are toilets usable?

In all the 35 schools toilets were usable.

#### 5. Availability of potable water

(i) Source of potable water in the school.

Source of potable water in all the 35 schools (100%) was tap.



#### 6. Availability of fire extinguisher

Availability of fire extinguisher was reported in 33 sample schools (94%), whereas in 02 schools (6%) the availability of the same was not reported. Regarding functional status of fire extinguisher, the same was reported in 20 schools (61%)



out of 33 schools where the availability of fire extinguisher was reported, whereas in 13 schools (39%) the functional status of the same was not reported.

#### 7. IT infrastructure available at school level

#### (a) Number of computers available in the school

Computers were available in 30 sample schools (86%), whereas in 05 schools (14%) computers were not available.

#### (b)Availability of internet connection

In 07 schools (23%) internet connection was available out of 30 schools where computers were available, whereas in 23 schools (77%) internet connection was not available.

#### (c ) Using any IT enabled services (e learning)

In 01 school (14%) out of 07 schools where internet connection was available school was using IT enabled services.

#### 13. SAFETY & HYGIENE

#### (i) General Impression of the environment, Safety and hygiene

Out of 35 sample schools where MDM was served to children, MDM impact on safety was reported very good in 1 school (3%), good in 21schools (60%) and in 13 schools (37%) the same was reported average. MDM impact on cleanliness (hygiene) was reported very good in 1school (3%), good in 20 schools (57%) and in 14 schools (40%) the same was reported average. In 10 schools (32%) MDM impact in maintaining discipline amongst children was found very good in 02 schools (6%), good in 20 schools (57%) and average in 13 schools (37%).

#### ii. Are children encouraged to wash hands before and after eating?

In 15 schools (43%) children were encouraged to wash hands before taking MDM, whereas in 34 schools (97%) children washed their hands after taking MDM.

#### iii. Do the children take meals in an orderly manner?

In 27 schools (77%) children took meals in an orderly manner, whereas in 08 schools (23%) children were not in order while taking MDM.





#### iv. Conservation of water?

Out of 35 schools where MDM was served to children, in 18 schools (51%) children conserved water, while washing food plates.

### v. Is the cooking process and storage of fuel safe, not posing any fire hazard?

Not applicable

#### **14. COMMUNITY PARTICIPATION**

### (i) Extent of participation by Parents/ SMCs/ Panchayat /Urban bodies in daily supervision, monitoring & participation

The extent of participation by Parents/SMCs/Panchayat/ in daily supervision, monitoring was satisfactory. In 26 schools (74%), Gram Panchayat /SMC participated in supervision and monitoring of MDM.

### (ii) Is any roster being maintained of the community members for supervision of the MDM?

No such roster was being maintained by the community members for supervision of the MDM.

#### (iii) Is any social audit mechanism in the school?

In 15 schools (43%) social audit mechanism was adopted for MDM, whereas in 20 schools (57%) the same was not followed.

#### (iv) Number of meetings of SMC held during the monitoring period

In 03 schools (8.5%) no SMC meeting was held, in 16 schools (46%) less than 6 SMC meetings were held, in 13 schools (37%) 6 to 11SMC meetings were held and in 03 schools (8.5%) 12 SMC meetings were held in last one year.

### (v) In how many of these meetings issues related to MDM were discussed?

Regarding frequency of discussion on MDM in SMC meetings, in 22 schools no discussion on MDM was held during SMC meeting, in 10 schools in three SMC meetings discussion on MDM was held. In 03 schools in five SMC meetings discussion on MDM was held.

#### 15. INSPECTION & SUPERVISION

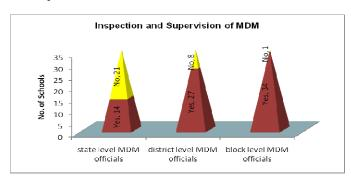
#### i) Is there any inspection register available at school level?

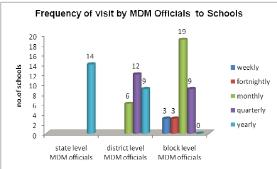
Inspection register was available in 18 schools (51%), whereas in 17 schools (49%) inspection register was not available.

### (ii) Whether school has received any funds under MME component?

School has not received any funds under MME component in any of 35 sample schools (100%).

# (iii) Has the mid day meal programme been inspected by any state/district/block level officers/officials? Frequency of such inspections.

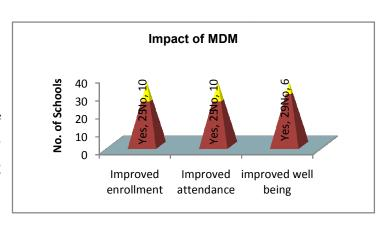




Out of 35 sample schools where MDM was served to children, 14 schools (40%) had been inspected by state level MDM officials, 27 schools (77%) had been inspected by district level MDM officials; whereas 34 schools (97%) had been inspected by block level officials. Thus, monitoring by State and district officials was not a regular phenomenon. The frequency of state level MDM officials' inspection was yearly. The frequency of MDM district level officials' inspection was monthly in 06 schools (22.2%), quarterly in 12 schools (44.4%) and yearly in 09 schools (33%). The frequency of MDM block level officials' inspection was weekly in 03 schools (9%), fortnightly in 03 schools (9%), monthly in 19 schools (56%) and quarterly in 09 schools (26%).

#### **16. IMPACT**

i) Has the mid day meal improved the enrollment, attendance of children in school, general well being (nutritional status) of children? Is there any other incidental benefit due to serving cooked meal in schools?



In 25 schools (71%) teachers /headmasters reported (as per their perception) that MDM improved the enrollment, whereas in 25 schools (71%) teachers reported that MDM improved attendance of children in schools and in 29 schools (83%) teachers reported that MDM improved general well being (nutritional status) of children.

### (ii) Whether mid day meal has helped in improvement of the social harmony?

In 27 schools (77%) mid day meal has helped in improvement of the social harmony.

#### 17. Grievance Redressal Mechanism

#### (i) Is any grievance mechanism in the district for MDMS?

There was no grievance mechanism in the district for MDMS

#### (ii) Whether district/block/school having any toll free number?

#### Not Applicable

#### **Assessment Report of Centralized Kitchen run by Agency**

S.No.	Particulars	Status					
1.	Details of kitchen visited	Name	Iskon Food Foundation Mumbai		Hirkani M	ahila Mandal	Remarks
		Address	Tardeo, 19		577 Trive	ni Building,	
			Industrial a Mumbai	rea,		Marg, Nr. Mumbai-27	
		Date of visit	6/9/2013		6/9/2013		
		Contact person	Mr. Gorakhna Gambhire (Mob.073873		Ms. Kancha 097698754	an Darge (mob. 54)	
			Mr. Yaswant (mob. 093248	-			
2.	MDM supply details			Iskon F Founda Mumba		Hirkani Mahila Mandal	
		MDM Supp		2AM for	r morning	5am	
		Total No of catering to:		450	10015	22	
		Total no of catering to:	children	65000		4500	
		Approximat area :	e kitchen	1200 so	qft.	350sqft.	
			the kitchen:	Urban a		Urban area	
		Surrounding	ys.		al area – and offices	Shopping area	1
		Accessibility	y:	Easy		Easy	
3.	Infrastructural facilities	Iskon Food relief Foundation, Mumbai  Looking to Mumbai city the space can be said adequate, the surrounding is clean, well lit and have proper ventilation. It has proper facilities for storage washing, food assembly and					
				space can be said adequate looking to the city in which they have kitchen. It lacks		he	
		cooking etc		anu		ene and do not r storage and	

			washing facilities.	
4.	Procurement &	Iskon Food relief Foundation,	Hirkani Mahila Mandal	
	Storage of food	Mumbai		
	items	The food grains were supplied by the department on monthly basis. Only rice is supplied to the kitchen from the department. The other groceries namely pulse, spices, oil etc. were procured on weekly basis. The vegetables were procured daily/ every alternate day depending upon the kind of vegetables and its time to get perished. Mostly the grocery items were procured	The food grains were supplied by the department on monthly basis. Only rice is supplied to the kitchen from the department. The other groceries namely pulse, spices, oil etc. were procured on weekly basis. The vegetables were procured daily/ every alternate day depending upon the kind of vegetables.	
		weekly.  The storage and keeping of pulse, spices and vegetables properly in the covered container and vegetables in the covered and airy vessels and in refrigerators in proper and hygienic manner.  The cereals were stored in bags and then transferred to metal boxes before its use in cooking. The oil kept in metal tin. The pulses were kept in plastic bags.  Also the kitchen gets clean the grains with mechanized process as a result the grains found very clean.  The problem of stones in the grains, insects, over ripeness and bad odor is not reported.  The pulses and other items spices, oil etc were Agmark and packed properly. It was reported use of the iodized salt of Top	The storage and keeping of pulse, spices and vegetables in bags or kept open in case of vegetables. Also the salt and spices were kept in plastic bags in open condition. The keeping of spices, vegetables were found not proper and hygienic.  The problem of insects, over ripeness and bad odor was experienced in the place of Kitchen. The place of storage and cooking was common.  The pulses and other items spices, etc. were reported home made and were kept in unfastened packets. It was reported use of the iodized salt of Top brand.	
5.	Water Source	brand. The water source was BMC	Llee tan water which is	
J. 0.	Water Source, availability and storage	supply and the stored in covered tank and use with pump. Taps were installed in the kitchen properly.	Use tap water which is supplied periodically. The water stored in the containers and it open.  Prior to cooking all items were	
		All the items were washed before preparation.	washed specially the vegetables and grains.	
6.	Preparation	Khichdi was cooked. The fuel	Pulao was cooked. The fuel	
0.	i reparation	Tallorial was cooked. The fuel	1 GIGO WGO COOKCG. THE IGE	

1				
		used is LPG and electricity. All the cooked items were kept covered.	used is LPG. All the cooked items were kept covered.	
		There is no any time lapse between preparation & packing. The foods were in tiffin carrier. The packing container was found neat and clean and properly washed with detergents and liquids. The kitchen had sufficient number of tiffins.	There is no any time lapse between preparation & packing. The foods were steel drums. The packing container was found clean and properly washed with detergents.  It was reported that the quantity of steel drums were in less number than the required quantity.	
7.	Management of leftover food	It was transferred from tiffin to plastic bags and disposed at BMC collection centre.	No proper disposal mechanism.	
8.	Dish Washing	Utensils were cleaned with liquid soap/ detergent, scrubber and water in proper way.	Utensils were cleaned with detergent, scrubber and water. The person working does not have much concern about the required cleanliness. As a result the containers were seen unclean.	
9.	Organization chart	Kitchen in-charge 6; store in- charge 2; purchase in-charge 1; Head cook 2; cooks 18; handlers and distributors 52; cleaners/ sweepers 12 & helpers for serving food at school 220	Store in-charge 1; Cooks 4; Handlers and distributors 5; cleaners & helpers 5	
10.	Personal Hygiene practices	The personal hygiene was well maintained by the personnel and it has been observed the cleanliness of uniforms, cook and persons in the kitchen wearing headgears and with well groomed hairs. Fingernails were short and clean. No case of gutka/ smoking has been observed.  No persons were suffering from cough and cold, boils, sore throat, vomiting and skin diseases. Their regular checkups were practiced and observed by the kitchen administration.  There was no any arrangement of toilets. They use common	No any uniform and headgears were observed in the kitchen. Also the cooks were not wearing clean cloths and did not keep clean fingernails etc.  SHG do not any mechanisms to screen the cooks and helpers with diseases unless they get sick.  Largely they follow traditional cooking.  There was no any arrangement of toilets. They use common toilets of BMC. Food handlers do not use gloves while handling food.	
		of toilets. They use common toilets in industrial area. Food handlers do not use gloves while handling food.	gloves while handling food.	

11.	Kitchen waste disposal	The kitchen was provided with garbage bins and it was well equipped with lids. The area/vicinity reported clean. The garbage was cleaned at frequent intervals and bins were clean and hygienic.  The kitchen was with garbage b not equipped w area/vicinity revery clean.	ins but it was vith lids. The
12.	Food transportation	Transportation of food containers were done by Tata Maxima van from kitchen to schools. It is simple vehicle without facility of refrigeration.  The food kept on the van properly which is covered, clean and dry accompanied by the person who take care.  The food kept of the van properly which is covered, clean and dry accompanied by the person who take care.  The food kept of properly which not reported very Generally drives.	e done by Van schools. It is without facility. Total of 2 sporting the om kitchen to be 22 schools SHG.  on the van is covered but ery clean.
13.	Food Evaluation	It was reported Good in terms of appearance, taste, smell, texture as far as sensory evaluation is concerned. The overall acceptability is Good.  the packed foo It was reported appearance, ta texture as far a evaluation is concerned. The overall accepta	fair in terms of ste, smell, s sensory oncerned. The
14.	Observation & Comments of MI	Food effort made by the Iskon centralized kitchen with required cleanliness and hygiene.      The commodities were reported of standard brand, agmark and good quality oil.      The kitchen is certified with IS 22000:2005      Wheat based food may be introduced in the MDM.      The kitchen were not made any advance payment and payment is made after submission of bills.      The payment was made upto April 2013 on the day of visit.	e kitchen was situated the crowded market ce where the anliness is required as as standard norm.  e arrangements of oking vessels were not per requirement.  e storage of grains and anliness were not oper.  e cooking was done by alle members employed the SHG.  advance payment has en made to the SHG.

	List of Schools -	Distri	ct M	umbai					
			San	ple Sch	ools				
SI.No.	School Name	Category of school	urban areas	Special training centres	Civil works sanctioned	NPEGEL Schools	Minimum of 3 CWSN	CALP	KGBV
1	Colaba Municipal Hindi School No. 1	PS		3, <del>1</del>	, , , , , , , , , , , , , , , , , , ,				_
2	Colaba Municipal Hindi School No. 2	PS							
3	Byculla East Municipal Marathi School	PS							
4	Byculla Eas Municipal Hindi School	PS							
5	Colaba Municipal English School	UPS	1						
6	Prabha Devi Municipal Marathi School	PS							
7	Ganpat Rao Kadam Mun. Marathi School	PS							
8	Abhyudya Nagar Mun. Marathi School	PS							
9	Shankarpalo Municipal Marathi School	PS							
10	M.H.B Municipal Urdu School No. 6			1					
11	Pushpa Park Municipal Hindi School	UPS	1					1	
12	Kurar Municipal Marathi School No. 1	UPS	1				1	1	
13	Kurar Municipal Hindi School No. 1	UPS	1				1		
14	Liberty Garden Municipal Marathi School	UPS	1				1		
15	Ramkrishna Pararnhans Mun. Marathi Sch.	UPS	1						
16	Chakala Municipal Marathi School No. 1	UPS	1					1	
17	Marol Police Camp Mun. School No. 1	UPS	1					1	
18	Nariyalwari Mun. Marathi School No. 2	UPS	1					1	
19	Vakola Municipal Hindi School No. 2	UPS	1					1	
20	Collector Colony Municipal Hindi School	UPS			1				
21	Vaibhav Nagar Municipal Marathi School	UPS			1				
22	Sahaji Nagar Municipal Urdu School No.1	UPS	1		1			1	
23	H.P Keluskar Mun. Urdu School No. 2			1					
24	Mohili Gaon Municipal Hindi School			1					
25	Khindipada Municipal Marathi School	PS	1						
26	Tirandaj Village Mun. School	PS	1						
27	Paspoli Niti Marathi School	PS	1						
28	Mulund Camp Municipal Marathi School	UPS	1						
29	Jayantilal Municipal Hindi School	UPS	1				1		
30	Sainath Nagar Mun. Marathi Sch. No. 1	UPS	1				1		
31	Barve Nagar Mun. Marathi School No. 3	PS	1				1		<u> </u>
32	Rajawadi Municipal Marathi School	PS							
33	Barve Nagar Nagar Municipal Hindi School	PS							<u> </u>
34	Vikhroli Park Side Mun. Hindi Sch. No. 1	PS			<u> </u>			<u> </u>	<u> </u>
35	Magthane Municipal Marathi School No. 2 Sakharam Tare Marg Mun. Eng. Sch. No.	UPS UPS						1	
36	1	<u> </u>						1	<u> </u>
37	Akurli Municipal Marathi School No. 2	UPS							
38	Bajaj Road Municipal Marathi School	UPS						1	
39	Dindoshi Municipal Marathi School No. 1			1					
40	Poisar Municipal Hindi School No. 2			1					
			18	5	3	0	6	10	0

# FIRST HALF YEARLY MONITORING REPORT OF CENTRE FOR DEVELOPMENT COMMUNICATION AND STUDIES (CDECS) ON MDM FOR THE STATE OF MAHARASHTRA FOR THE PERIOD OF 1<sup>st</sup> April, 2013 to 30<sup>th</sup> September, 2013

#### FOR DHULE DISTRICT

Name of the Monitoring Institution  Period of the report	CENTRE FOR DEVELOPMENT COMMUNICATION AND STUDIES (CDECS) 1 <sup>st</sup> April, 2013 to 30 <sup>th</sup> September, 2013
Name of the District	Dhule
Date of visit to the Districts/EGS/Schools	4 <sup>th</sup> September, 2013 to 30 <sup>th</sup> September, 2013

### 1. REGULARITY IN DELIVERING FOOD GRAINS TO SCHOOL LEVEL

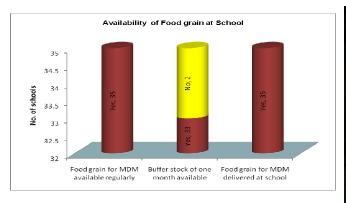
(i) Is school receiving food grain regularly? If there is delay in delivering food grains, what is the extent of delay and reasons for the same?

All the 35 sample schools (100%) where MDM was monitored by MI, received food grains regularly. Regarding delay in availability of food grains, out of 02 schools where buffer stock of one month was not available, in both the schools (100%) food grains was not available for less than 15 days.

Children taking MDM

Table 1: Regular Supply of food grain in Schools

	Number	Percentage (%)
Yes	35	100
No	0	0





#### (ii) Is Buffer stock of one-month's requirement is maintained?

Regarding availability of buffer stock of one month, out of 35 schools where food grains was available regularly, 33 schools (94%) reported that buffer stock of one month was available, whereas 02 schools (6%) reported that the same was not available.

Table 3: Buffer Stock of one-month's requirement maintained

	Number	Percentage (%)
Yes	33	94
No	02	6

#### (iii) Is the food grains delivered at the school?

Out of 35 schools where MDM was prepared at school, in all the 35 sample schools (100%) food grains were delivered at school.

Table 4: Food grains delivered at Schools

	Number	Percentage (%)
Yes	35	100
No	0	0

#### (xvi) Quality of Food grains

In all the 35 sample schools (100%) food grain of "A" quality was decided by FAQ.

(v) Whether a food grain is released to school after adjusting the unspent balance of the previous month?

In 34 schools (97%) food grains is released to school after adjusting the unspent balance of the previous month, whereas in 01 school(3%) the same was not reported

#### 2. Timely release of funds

None of the 35 sample schools (100%) received funds related to MDM timely. The duration of delay of release of funds from district to block/school was three months in 26 sample schools (74%) and six months in 09 sample schools (26%). Similarly duration of delay of release of funds from block to school was less than one month in 05 sample schools (14%), three months in 22 sample schools (63%) and six months in 08 sample schools (23%).

### 3. REGULARITY IN DELIVERING COOKING COST TO SCHOOL LEVEL

(iv) Is school receiving cooking cost in advance regularly? If there is delay in delivering cooking cost what is the extent of delay and reasons for it?

All the 35 sample schools (100%) where MDM was monitored by MI, did not receive cooking cost in advance. The duration of delay in all the 35 sample school was more than 30 days.

Table 6: Regularity in delivering Cooking Cost

	Number	Percentage (%)
Yes	0	0
No	35	100

### (ii)In case of delay, how schools manage to ensure that there is no disruption in the feeding programme?

The Schools and SHG/ Bachat Ghat arrange food materials and firewood on hired basis to manage MDM cooking. Sometimes, headmaster/teacher contributes for cooking cost or as per availability of funds in SMC account they use the money for some time for MDM, too.

#### 4. STATUS OF COOKS

(i) Who cooks and serves the meal? (Cook/helper appointed by the Department or Self Help Group, or NGO or Contractor)

Out of 35 sample schools where MDM was monitored by MI, in 14 schools (40%) MDM was supplied by SHG/ Bachat ghat and in 21 schools (60%) MDM was prepared at school level by SMC.

### (ii) Is the number of cooks and helpers adequate to meet the requirement of the school?

In all the 35 sample schools (100%) number of cooks and helpers were adequate to meet the requirement of the school.

#### (iii) What is remuneration paid to cooks/helpers?

Cooks were paid fixed honorarium of Rs. 1000 per head per month.

#### (iv) Are the remuneration paid to cooks/helpers regularly?

Out of 21 schools where MDM was prepared at school level, in 20 schools (95%) remuneration was not paid to cooks/helpers regularly, whereas in 01 school (5%) remuneration was paid to cooks/helpers regularly.

#### (v) Social Composition of cooks /helpers? (SC/ST/OBE/Minority)

In 04 sample schools (19%) Cooks/helpers belonged to SC, in 07 sample schools (33%) Cooks/helpers belonged to SC and in 10 sample schools (48%) Cooks/helpers belonged to OBC.

### (xvii) Availability of training module for cook-cum-helpers and training to them?

Availability of training module for cook-cum-helpers was not reported in any of 35 sample schools (100%). Also, training was not imparted to cook-cum-helpers in any of 35 sample schools (100%).

#### (xviii) Cook-cum-helpers were engaged to serve the meal to the children in case the meal is prepared and transported by Centralized kitchen/NGO

Out of 14 schools where MDM was prepared by SHG/ Bachat ghat, in 06 schools (43%) helpers were engaged to serve the meal to the children, whereas in 08 schools (57%) either teacher or students used to serve the meal.

#### (xix) Health check-up of cook-cum-helpers

Health check-up of cook-cum-helpers was not reported in any of the 35 sample schools visited by MI for MDM.

#### **5. REGULARITY IN SERVING MEAL**

Whether the school is serving hot cooked meal daily? If there was interruption, what was the extent and reasons for the same?

Serving hot cooked meal in the schools is the key purpose of the whole MDM programme. Out of 35 sample schools visited by MI for MDM, in all the 35 sample schools (100%) MDM was served daily. Also, in all the 35 sample schools MDM was prepared on the day of school visit by MI.

#### **6. QUALITY & QUANTITY OF MEAL**

#### Feedback from children on:

#### (vi) Quality of meal

Out of 35 sample schools where MDM was served to children, in 33 schools (94%) children were satisfied with the quality of meal, whereas in 02 schools (6%) the children were not satisfied with the quality of meal.

Table 9: Children Satisfied with the quality of meal

	Number	Percentage (%)
Yes	33	94
No	02	6

#### (ii) Quantity of meal

Similarly, out of 35 sample schools where MDM was served to children, in 34 schools (97%) children were satisfied with the quantity of meal, whereas in 01 school (3%) the children were not satisfied with the quantity of meal.

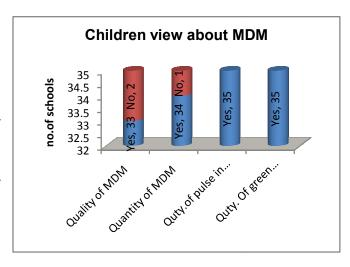






Table 10: Children Satisfied with the quantity of meal

	Number	Percentage (%)
Yes	34	97
No	01	3

### (iii) Quantity of pulses and green leafy vegetables per child

In all the 35 sample schools (100%) children were satisfied with quantity of pulse in MDM. Regarding quantity of leafy vegetables in MDM, in all the 35 sample schools (100%) children were satisfied.



#### (iv)Use of double fortified/ lodized

In all the 21 sample schools where level, use of iodized salt in MDM was

#### salt

MDM was prepared at school reported.





CDECS/MI-First Half Yearly Report (MDM)/ 2013/Mah /Final

Page 90

#### (v) Acceptance of the meal amongst the children

In 33 sample schools (94%) children took MDM happily, whereas in 02 schools (17%) children were not happy with MDM.

### (vi) Method / Standard gadgets/equipment for measuring the quantity of food to be cooked and served.

Availability of weighing machine was reported only in 07 schools (20%), whereas in 28 schools (80%) availability of weighing machine was not reported. Regarding weighing of food grain before MDM preparation was reported only in 04 schools (11%), whereas in 31 schools (89%) the same was not followed.

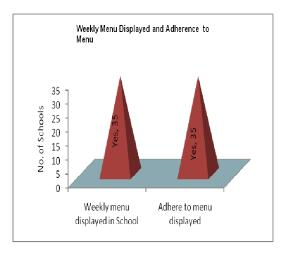
#### 7. VARIETY OF MENU

### (i) Has the school displayed its weekly menu, and is it able to adhere to the menu displayed?

Out of 35 sample schools where MDM was monitored by MI, in all the 35 sample schools (100%) MDM menu was displayed. Out of the 35 schools, where weekly menu was displayed, all the 35 sample schools (100%) adhered to the menu displayed.

Table 8: School displayed its weekly Menu

	Number	Percentage (%)
Yes	35	100
No	0	0





#### (vii) Whether menu includes locally available ingredients?

Menu includes locally available ingredients in 34 sample schools (97%).

### (iii)Whether menu provides required nutritional and calorific value per child?

MDM menu provides required nutritional and calorific value per child in all the 35 sample schools.

### (iv) Is there variety in the food served or is the same food served daily?

There was variety in the food served for MDM. It includes rice and different variety of pulses. This includes Khichdi (with different pulses on different days), Rice, dal and vegetables, Rice, dal and vegetables. The dal is prepared on various days of different tastes i.e. without spices and only with heeng and rai (plain dal). Thus, on every week day the menu is different with different dal and vegetables. But largely the menu is rice based on their traditional tastes.

### (v) Does the daily menu include rice / wheat preparation, dal and vegetables?

Daily menu includes rice, dal and vegetables. Wheat preparation is not included in MDM.

### (vi) If children were not happy, please give reasons and suggestions to improve?

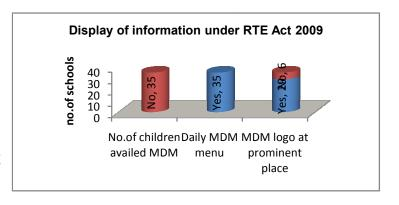
In the sample schools where MDM is supplied by SHG/Bachat Ghat, children complained about its quality. According to them the MDM was tasteless. Hence, children brought tiffin with them. They used to take their home cooked food and after that they used to take MDM supplied by Bachat ghat. If taste of MDM was not good they used to throw it. Also, the quantity of MDM supplied to schools as per number of children was less than the number of children attended school.

#### 8. Display of Information under RTE Act 2009

(i) Whether information related to MDM displayed

### a) Date of receipt of food grains and its quantity

Date of receipt of food grains and its quantity was not displayed in any of the 35 sample schools (100%).



#### b) Balance quantity of food grains utilized during the month

Balance quantity of food grains utilized during the month was not displayed in any of the 35 sample schools.

#### c) Other ingredients purchased and utilized

Other ingredients purchased and utilized were not displayed in any of the 35 sample schools.

### d) Number of students availed MDM

Number of students availed MDM was not displayed in any of the 35 sample schools.

#### e) MDM daily menu

MDM daily menu was displayed in all the 35 sample schools (100%).



### (ii) Display of MDM logo at prominent place preferably outside wall of the school

Display of MDM logo at prominent place was reported in 29 schools (83%), whereas in 06 schools (17%) MDM logo was not displayed.

#### 9. TRENDS

### Extent of variation (As per school records vis-à-vis Actual on the day of visit)

No.	Details	On the day of visit
i.	Enrollment (2011)	6525
ii	Enrollment (2012)	6184
iii	Enrollment (2013)	6495
iv.	No. of children attending the	5478
	school on the day of visit	
iii.	No. of children availing MDM as per	5710
	MDM Register (last day)	
iv	No. of children availing MDM as per	5394
	MDM Register (visit day)	
٧.	No. of children actually availing	5710
	MDM on the day of visit (last day)	
V1	No. of children actually availing	5283
	MDM on the visit day	

As per the above figures 84% of the children attended schools against 2013 enrolment. 98.5% of children availed MDM as per MDM register on the day of visit by MI. Regarding percentage of children actually availed MDM on the visit day was 96% respectively.

#### 10. SOCIAL EQUITY

### (i) Did you observe any gender or caste or community discrimination in cooking or serving or seating arrangements?

In all the 35 schools (100%) where MDM was served to children, no discrimination (gender, caste and community) in cooking or serving or seating arrangements was observed by MI.

Table 7: Gender/Caste/Community discrimination in Cooking/Serving/ Seating arrangements

	Number	Percentage (%)
Yes	0	0
No	35	100

#### 11. Convergence with Other Schemes

#### (i) SSA

In all the 35 schools MDM had convergence with SSA.

#### (ii) School Health Programme

#### (a) Is there school Health Card maintained for each child?


School Health Card for each School child was maintained in 28 schools (80%), whereas in 07 schools (20%) the same was not reported.

#### (b) What is the frequency of health check-up?

In all the 28 schools (100%) where School Health Card for child was maintained, the frequency of health check-up was yearly.

### (c) Whether children are given micronutrients (Iron, folic acid, vitamin – A dosage) and de-worming medicine periodically?

In 29 schools (83%) children were given micronutrients (Iron, folic acid, vitamin – A dosage) and de-worming medicine in the schools through





Medical and Health Department,

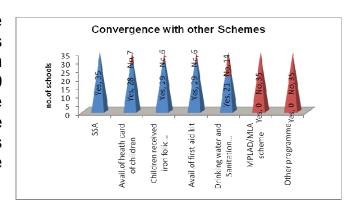
whereas in 06 schools (17%) children were not given micronutrients (Iron, folic acid, vitamin – A dosage) and de-worming medicine in the schools through Medical and Health Department.

Table12: Children given micronutrients

	Number	Percentage (%)
Yes	29	83
No	06	17

#### (d) Who administers these medicines and at what frequency?

These medicines were administered by school teachers in the schools with support from health department. Out of 29 schools where children were given micronutrients, the frequency of these medicines was monthly in all the 29 sample schools (100%).



### (e) Whether height and weight record of the children is being indicated in the school health card?

Out of 28 schools where school health card was maintained in 08 schools (29%) height and weight were mentioned in health card, whereas in 20 schools (71%) height and weight record of the children was not indicated in the school health card.

#### (f) Whether any referral during the period of monitoring?

Referral services had not been provided to children during the period of monitoring.

### (g) Instances of medical emergency during the period of monitoring.

Instances of medical emergency had not been provided during the period of monitoring.

#### (h)Availability of the first aid medical kit in the schools

Availability of the first aid medical kit was reported in 29 schools (83%), whereas in 06 schools (17%) the first aid medical kit was not reported.

#### (i) Dental and eye check-up included in the screening

Dental and eye check-up was included in the screening in 14 schools (40%), whereas in 21 schools (60%) dental & eye check-up was not included in the screening.

### (j) Distribution of spectacles to children suffering from refractive error

Distribution of spectacles to children suffering from refractive error was reported in 7 sample schools (20%), whereas in 28 sample schools (80%) the same was not reported.

#### (k)Drinking Water and Sanitation programme

(d) Whether potable water is available for drinking purpose in convergence with Drinking Water and Sanitation programme?

Potable water for drinking purpose was available in 21 schools (60%) in convergence with Drinking Water and Sanitation programme, whereas in 14 schools (40%) potable water for drinking purpose was available under other scheme.

#### (I) MPLAD/ MLA Scheme

MDM scheme did not receive any support under MPLAD/MLA scheme in any of 35 sample schools (100%).

#### (m) Any other Department/Scheme

MDM scheme did not receive any support from other department/Scheme.

#### **12. INFRASTRUCTURE**

- 1. Kitchen-cum-Store
- a) Is a pucca kitchen shed-cum-store:
- (i) Constructed and in use

Pucca kitchen-shed cum store had been constructed in 13 sample schools (37%). Out of 13 schools where pucca kitchen-shed cum store had been constructed it was being used in 12 schools (92%). In one school namely Z.P. Primary School Vikharan.

#### (ii) Constructed but not in use under

In 01 school (8%) pucca kitchen-shed cum store was constructed, but it was not in use.



#### (iii) Under construction

Pucca kitchen shed cum store was under construction in 03 schools.

#### (iv) Sanctioned, but construction not started

In 01 school Pucca kitchen shed cum store was sanctioned but construction work was not started.

#### (v) Under which scheme Kitchen-cum-store constructed

Kitchen-cum-store was constructed under SSA civil works.

# b. In case the pucca kitchen shed is not available, where is the food being cooked and where the food grains /other ingredients are being stored?

In the sample schools visited by MI where pucca kitchen shed cum store was not constructed for preparing MDM, food was being cooked either in open, or in classroom.

Regarding storage of food grains, in 18 schools (54.5%) food grains / other ingredients were being stored in the classroom, in 09 schools (27.3%) food grains / other ingredients were being stored in the storeroom and in 06 schools (18.2%) food grains / other ingredients were being stored in other places.

#### d) What is the kind of fuel used?

In 33 schools (94%) firewood was used for MDM preparation, whereas in 02 schools (6%) gas is used for MDM preparation.

### e) Whether on any day there was interruption due to non availability of firewood or LPG?

Since majority of the sample schools used firewood and hence there was no interruption in availability of MDM as firewood was easily available.

#### 2. Kitchen devices

### i) Whether utensils used for cooking food are adequate? Source of funding for cooking and serving utensils

Utensils used for cooking and serving food were adequate in all the 35 sample schools. Sources of funding for cooking and serving utensils

were either MDM department or school facility grant or community in the sample schools.

### ii) Whether eating plates etc are available in the school? Source of funding for eating plates?

In 27 schools (77%) eating plates for children taking MDM were available in the school, whereas in 08 schools eating plates for children taking MDM were not available. The source of funding for eating plates





was MDM department in 17 schools (63%), in 03 schools (11%) eating plates were provided under School Facility grant, in 06 schools eating plates were provided under School facility grant and in 01 school (4%) eating plates were provided by others.

#### 3. Availability of Storage bins

### (i) Whether storage bins are available for food grains? Source of their procurement.

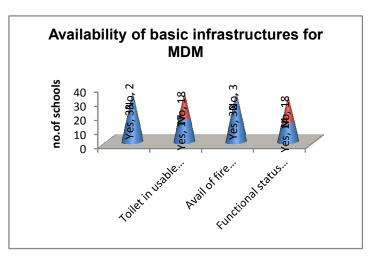
In 29 schools (83%) storage bins were available for food grains, whereas

in 06 schools (17%) storage bins were not available.

#### 4. Toilets in the school

### (i) Availability of separate toilet for the boys and girls

In 33 schools (94%) separate toilets for the boys and girls were available, whereas in 02 schools (6%) separate toilets for the boys and girls



were not available.

#### (ii) Are toilets usable?

In 17 schools (49%) toilets were usable, whereas in 18 schools (51%) toilets were not usable.

#### 5. Availability of potable water

#### (i) Source of potable water in the school.

Source of potable water in all the 35 schools (100%) was tap.

#### 6. Availability of fire extinguisher

Availability of fire extinguisher was reported in 32 sample schools (91%), whereas in 03 schools (9%) the availability of the same was not reported. Regarding functional status of fire extinguisher, the same was reported in 14 schools (44%) out of 32 schools where the availability of fire extinguisher was reported, whereas in 18 schools (56%) the availability of the same was not reported.

#### 7. IT infrastructure available at school level

#### (a) Number of computers available in the school

Computers were available in 28 sample schools (80%), whereas in 07 schools (20%) computers were not available.

#### (b) Availability of internet connection

In 02 schools (7%) internet connection was available out of 28 schools where computers were available, whereas in 26 schools (93%) internet connection was not available.

#### (c ) Using any IT enabled services (e-learning).

In 01 school (4%) out of 28 schools where computers were available school was using IT enabled services, whereas in 27 sample schools (96%) use of IT enabled services was not reported.

#### 13. SAFETY & HYGIENE

#### (i) General Impression of the environment, Safety and hygiene

Out of 35 sample schools where MDM was served to children, MDM impact on safety was reported very good in 04 schools (11.4%), good in 11 schools (31.4%), in 18 schools (51.4%) the same was reported average and in 02 schools (5.7%) impact on safety was reported very poor. MDM impact on cleanliness (hygiene) was reported very good in 04 schools (11.4%), good in 09 schools (26%), in 19 schools (54%) the same was reported average and in 03 schools (9%) the same was reported poor. MDM impact in maintaining discipline amongst children was found very good in 05 schools (14%), good in 16 schools (46%) average in 13 schools (37%) and poor in 01school (3%).

#### ii. Are children encouraged to wash hands before and after eating?

In 10 schools (29%) children were encouraged to wash hands before taking MDM, whereas in 32 schools (91%) children washed their hands after taking MDM.

#### iii. Do the children take meals in an orderly manner?

In 25 schools (71%) children took meals in an orderly manner, whereas in 10 schools (29%) children were not in order while taking MDM.

#### iv. Conservation of water?

Out of 35 schools where MDM was served to children, in 09 schools (26%) children conserved water while washing food plates, while in 26 schools (74%) the same was not followed.

### v. Is the cooking process and storage of fuel safe, not posing any fire hazard?

In all the 21 schools where MDM was prepared in school cooking process and storage of fuel was safe, not posing any fire hazard.

#### 14. COMMUNITY PARTICIPATION

### (i) Extent of participation by Parents/ SMCs/ Panchayat /Urban bodies in daily supervision, monitoring, participation

The extent of participation by Parents/SMCs/Panchayat/ in daily supervision, monitoring was satisfactory. In 34 schools (97%), Gram Panchayat /SMC participated in supervision and monitoring of MDM. The extent of monitoring MDM was daily in 05 schools (14%), in 09 schools (26%) monitoring MDM was weekly, in 06 schools(17%) monitoring MDM was fortnightly and in 15 schools (43%) monitoring MDM was monthly.

### (ii) Is any roster being maintained of the community members for supervision of the MDM?

No such roster is being maintained by the community members for supervision of the MDM.

#### (iii) Is any social audit mechanism in the school?

No social audit had been reported in any school.

#### (iv) Number of meetings of SMC held during the monitoring period

In 03 schools (9%) no SMC meetings were held, in 18 schools (51%) less than 6 SMC meetings were held, in 10 schools (29%) 6 to 11 SMC meetings were held and in 04 schools (11%) 12 SMC meetings were held in last one year.

### (v) In how many of these meetings issues related to MDM were discussed?

Regarding frequency of discussion on MDM in SMC meetings, in 04 schools(13%) no discussion on MDM was held during SMC meeting, in 15 schools (47%) in one SMC meeting discussion on MDM was held. In 07 schools (22%) in two SMC meetings discussion on MDM was held. In 01 school (3%) in three SMC meetings discussion on MDM was held. In 02 schools (6%) in four SMC meetings discussion on MDM was held. In 03 schools (9%) in six SMC meetings discussion on MDM was held.

#### 15. INSPECTION & SUPERVISION

#### i) Is there any inspection register available at school level?

Inspection register was available in 32 schools (91%), whereas in 03 schools (9%) inspection register was not available.

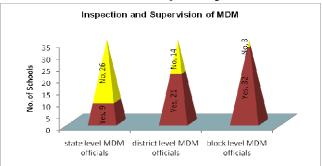
#### (ii)Whether school has received any funds under MME component?

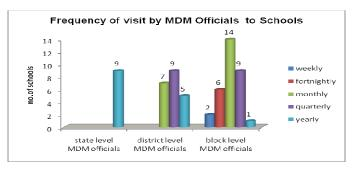
School has not received any funds under MME component in any of 35 sample schools (100%).

(iii) Has the mid day meal programme been inspected by any state/district/block level officers/officials? Frequency of such

inspections.

Out of 35 sample schools MDM was served to where children, 09 schools (26%) had been inspected by state level MDM officials, 21 schools (60%) had been inspected by district level MDM officials; whereas 32 schools (91%) had been inspected by block level officials. Thus, monitoring by State and district officials was not regular а phenomenon. The frequency



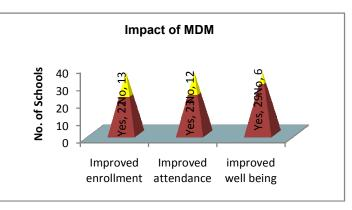


of state level MDM officials' inspection was yearly. The frequency of MDM state level officials was yearly in all the 09 schools (100%). The frequency of MDM district level officials' inspection was monthly in 07 schools (33%), quarterly in 09 schools (43%) and yearly in 05 schools (24%). The frequency of MDM block level officials' inspection was weekly in 02 schools (6%), fortnightly in 06 schools (19%), monthly in 14 schools (44%), quarterly in 09 schools (28%) and yearly in 01 school (3%).

#### **16. IMPACT**

i) Has the mid day meal `improved the enrollment, attendance of children in school, general well being (nutritional status) of children? Is there any other incidental benefit due to serving cooked meal in schools?

In 22 schools (63%) teachers /headmasters reported (as per their perception) that MDM improved the enrollment, whereas in 23 schools (66%) teachers reported that MDM improved attendance of children in



schools and in 29 schools (83%) teachers reported that MDM improved general well being (nutritional status) of children.

### (ii) Whether mid day meal has helped in improvement of the social harmony?

In 27 schools (77%) mid day meal has helped in improvement of the social harmony.

#### 17. Grievance Redressal Mechanism

(i) Is any grievance mechanism in the district for MDMS?

There is no grievance mechanism in the district for MDMS.

(ii)Whether district/block/school having any toll free number?

Not Applicable

			San	nple Sch	ools				
SI.No.	o. School Name	Category of school	urban areas	Special training centres	Civil works sanctioned	NPEGEL Schools	Minimum of 3 CWSN	CALP	KGBV
1	Z.P. Primary School Amrishnagar Hol	PS	1				1		
2	Z.P. Primary School Sule	PS	1					1	
3	Z.P. Primary School Phagane Girls	PS	1						
4	Z.P. Primary School Methi	PS			1			1	
5	Z.P. Primary School Vikharan	PS					1	1	
6	M.N.P. Upper Primary School No. 8	UPS	1				1	1	
7	M.N.P. Primary School No. 47	PS							
8	M.N.P Primary School No. 43	PS							
9	Z.P. Primary School Phagane Boys	PS			1			1	
10	Z.P. Upper primary School Balapur	UPS						1	1
11	Z.P. Upper primary School Dahyane	UPS						1	1
12	M.N.P Primary School No. 64	PS					1	1	
13	M.N.P. Primary School No. 56	PS					<u> </u>		1
14	Z.P. Primary School Anjanvihir	PS						1	1
15	M.N.P. Upper Primary School No. 20	UPS						1	1
16	Z.P. Upper Primary School Untawad	UPS					1	1	
17	Z.P. Primary School Nawapada (J)	PS					•	† ·	+
18	Z.P. Primary School Dapur	PS						1	+
19	Z.P. Primary School Santgadage Nagar (B)	PS						1	+
20	Z.P. Upper Primary School Mandal	UPS						1	-
21	Z.P Primary School Nimgul	PS						1	+
22	ZP Primary School Padalde			1				† ·	+
23	Z.P Primary School Aarni			1					1
24	M.N.P. Primary School No. 65	PS						1	+
25	M.N.P. Primary School No. 28	PS					1	1	-
26	M.N.P. Upper Primary School No. 10	UPS					1	1	+
27	Z.P. Primary School Langhane	PS			1		•	† ·	+
28	Z.P. Primary School Dahiwel Boys	PS					1		1
29	Z.P. Primary School Balhane			1				+	
30	Z.P. Primary School Nandarde			1					1
31	Z.P. Primary School Wadi Br.			1					1
32	Z.P. Primary School Kundane (V)			-					1
33	Z.P. Primary School Deshshirwade							1	-
34	Z.P. Primary School Varkhede	PS							1
35	M.N.P School No. 25	UPS	1					1	+
36	Z.P. Primary School Brahamane	PS	† ·		1			1	<b>†</b>
37	M.N.P. Upper Primary (Urdu) School No. 53	UPS	1					1	
38	Z.P. Primary School Kurukwade	PS			1				
39	Z.P. Upper Primary School Hadakhed	UPS			1			1	
40	M.N.P. Primary School No. 34	PS	1					<u> </u>	<b>†</b>
	The second of th	-	7	5	4	0	8	17	0

N N E X R E

#### **LIST OF ABBREVIATIONS**

AIE	_	Alternative and Innovative Education
7		
ACRs	-	Additional Classrooms
APC	-	Assistant Project Coordinator
BRC	-	Block Resource Centre
BRCF	-	Block Resource Centre Facilitator
CRC	-	Cluster Resource Centre
CWSN	-	Children with Special Need
CDECS	-	Centre for Development Communication & Studies
DEO	-	District Education Officer
DIET	-	District Institute of Education and Training
DPO	-	District Project Office
EGS	-	Education Guarantee Scheme
ECCE	-	Early Childhood Care and Education
GOR	-	Government of Rajasthan
JE	-	Junior Engineer
KGBV	-	Kasturba Gandhi Balika Vidyalaya
MDMS	-	Mid Day Meal Scheme
MI	-	Monitoring Institute
NGOs	-	Non Government Organizations
NPEGEL		National Programme For Education of Girls at Elementary Level
OBCs	-	Other Backward Castes
OoSC	-	Out of School Children
PHED	-	Public Health Engineering Department
PRIs	-	Panchayat Raj Institutions
RTE Act	-	Right To Education Act
SCs	-	Scheduled Castes
SPO	-	State Project Office
SMC	-	School Management Committee
SSA	-	Sarva Shiksha Abhiyan
STs	-	Scheduled Tribes
STCs	-	Special Training Centres
SFG	-	School Facility Grant
SCERT	-	State Council For Educational Research and Training
TLM	-	Teaching Learning Material





## DIRECTORATE OF PRIMARY EDUCATION Maharashtra State

Central Building, Dr. Annie Besant Road, Pune 411001.

Tel: (020) 2612 1394 (020) 2612 8157

Fax : (020) 2612 5874 E-mail : depmah@gmail.com

> No. MDM/2013-14/301 Date: 04/02/2014

To.

Dr. Upendra .K. Singh Nodal Officer Center for Development Communication & Studies, Jaipur.

Sub: About First Half Yearly Monitoring Report

Ref: Your vide letter CDECS/MHRD(SSA & MDM.MI)/ 2802/2014, dated 9th January, 2014

With refrence to above letter, Draft report on 1<sup>st</sup> half yearly monitoring of 04 districts (Thane, Mumbai, Nasik, & Dhule ) for the period 01 April, 2013 to 30 September, 2013 under MDM has been received. We accept your findings and recommendation, you can finalize the report.

Thanking you,

(Mahaveer Mane) Director

Directorate of Primary Education, Maharashtra, Punc